CHAPTER 21

MISCELLANEOUS MOULDINGS, EXTRUSIONS & ACCESSORIES

Table of Contents

	PAGE
Interior Wood Parts	21.2
Exterior Wood Parts	21.5
Obsolete Wood Parts	21.8
Accessories	
Installation Accessories	21.11
Screens, Energy Panels, Turn Buttons	21.22
End Caps and Lineal Caps	21.24
Obsolete Installation Accessories	21.26
StormPlus Replacement Parts	See Online StormPlus Section

INTERIOR WOOD PARTS

When ordering replacement wood parts specify:

1. profile number;
2. size – (call number or length);
3. finish.

ILLUSTRATION *NOT TO SCALE*	DESCRIPTION	PROFILE NUMBER
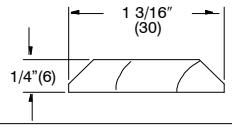	**Mullion Trim, Vertical** UDH, UDH RT, UDH Poly, CINDH Longest Length Available 120″ (3048)	W1065
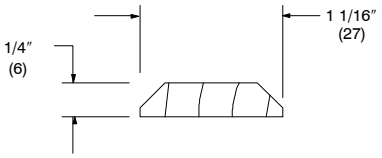	**Mullion Trim** Casemaster, Awning, Tilt-Turn, Hopper, Polygon, Round Top Longest Length Available 150″ (3810)	W1241
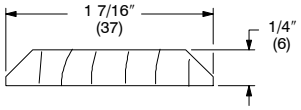	**Mullion Trim** 3/8″ mullion reinforcement CM, AWN, UDH, WUDH RT, WUDH Poly, FDT, DRTR–DG OFD, STP, DH Interior Longest Length Available 150″ (3810)	W1242
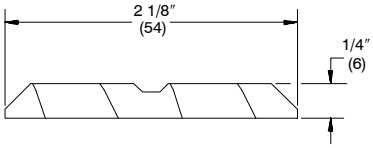	**Mullion Trim, Horizontal** UDH, UDH RT, UDH Poly, CINDH Longest Length Available 140″ (3556)	W1243
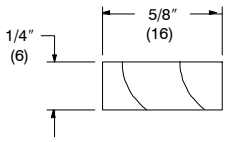	**Jamb Extension – From 4 9/16″ to 4 13/16″** Longest Length Available 144″ (3658)	W6010
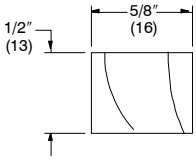	**Jamb Extension – From 4 9/16″ to 5 1/16″** Longest Length Available 144″ (3658)	W6011
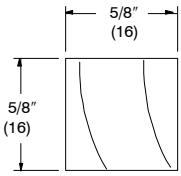	**Jamb Extension – From 4 9/16″ to 5 3/16″** Longest Length Available 144″ (3658)	W6012
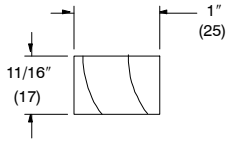	**1″ Jamb Extension** Longest Length Available 94″ (2388)	W6120

INTERIOR WOOD PARTS

ILLUSTRATION *NOT TO SCALE*	DESCRIPTION	PROFILE NUMBER
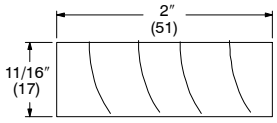	**2″ Jamb Extension** Longest Length Available 168″ (4267)	W6279
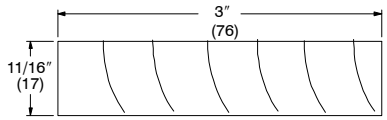	**3″ Jamb Extension** Longest Length Available 168″ (4267)	W6378
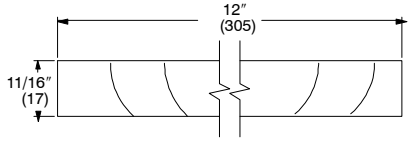	**12″ Jamb Extension** Longest Length Available 120″ (3048)	W6380
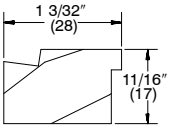	**1″ Jamb Extension – Ultimate Double Hung** Longest Length Available 144″ (3658)	W2109
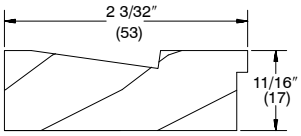	**2″ Jamb Extension – Ultimate Double Hung** Longest Length Available 168″ (4267)	W2059
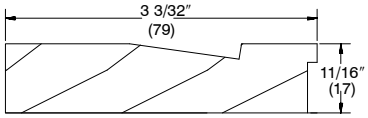	**3″ Jamb Extension – Ultimate Double Hung** Longest Length Available 168″ (4267)	W1071
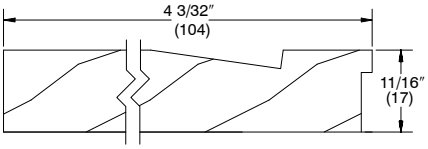	**4″ Jamb Extension – Ultimate Double Hung** Longest Length Available 168″ (4267)	W1069
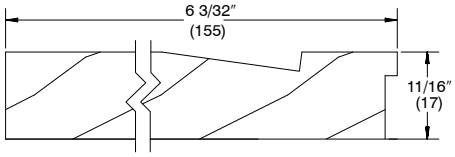	**6″ Jamb Extension – Ultimate Double Hung** Longest Length Available 168″ (4267)	W1067
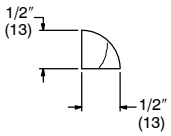	**Quarter Round Inside Stop** Longest Length Available 120″ (3048)	W7003
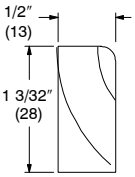	**Bull Nose Stop** Round Top Polygons Bent Glass Corner Unit Longest Length Available 151″ (3835)	W7013

INTERIOR WOOD PARTS

ILLUSTRATION *NOT TO SCALE*	DESCRIPTION	PROFILE NUMBER
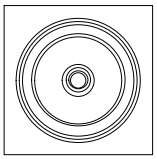	**3″ Plinth Block**	
	Pine	11850093
	White Oak	10499102
	Cherry	10499103
	Mahogany	10499104
	Variegated Douglas Fir	10499105
	Red Oak	11850090
	Cedro Macho	10499116
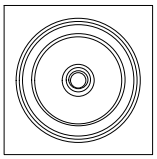	**4″ Plinth Block**	
	Pine	11850092
	White Oak	10499111
	Cherry	10499112
	Mahogany	10499113
	Variegated Douglas Fir	10499114
	Red Oak	11850091
	Cedro Macho	10499117
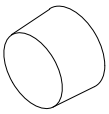	**3/8″ Flat Head Plug**	
	Birch	02074845
	Mahogany	02074887
	Cherry	02074888
	Fir	02074889
	White	02072829

EXTERIOR WOOD PARTS

When ordering replacement wood parts specify:

1. profile number;
2. size – (call number or length);
3. finish.

ILLUSTRATION *NOT TO SCALE*	DESCRIPTION	PROFILE NUMBER
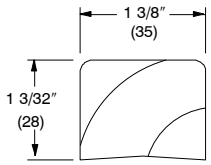	**Mullion Casing** WUDH, WUDH RT, WUDH Poly, WUDHP, WUDHT Longest Length Available 120″ (3048)	W1032
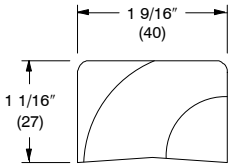	**Mullion Casing** Gliders Longest Length Available 53 5/8″ (1362)	W1034
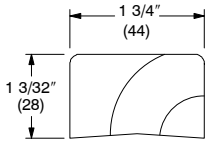	**Mullion Casing** MDH, WUDH, WUDH RT, WUDHT Poly Longest Length Available 168″ (4267)	W1094
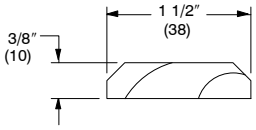	**Mullion Casing** Tilt-Turn and Hopper Longest Length Available 120″ (3048)	W1210
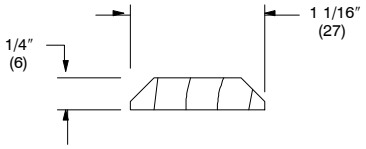	**Mullion Casing** CM AWN POLY RT Longest Length Available 150″ (3810)	W1241
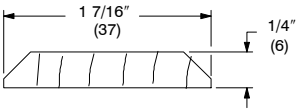	**Mullion Trim** 3/8″ mullion reinforcement Longest Length Available 150″ (3810)	W1242
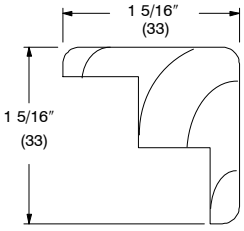	**Corner Cover** For wood Casemaster/Awning sash to sash corner units Longest Length Available 96″ (2438)	W7037

EXTERIOR WOOD PARTS

NOTE: All primed 5/4 flat casing through 3 1/2″ will be finger-jointed. Any 5/4 flat casing over a 3 1/2″ width will be edge-glued, primed or unprimed. Special widths (other than those listed) are available, specify 5/4 flat casing width needed.

ILLUSTRATION *NOT TO SCALE*	DESCRIPTION	PROFILE NUMBER
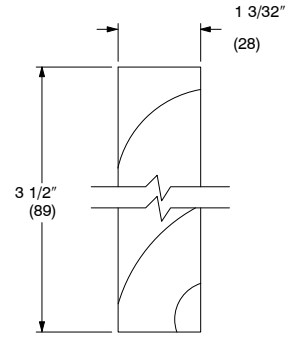	**5/4 Flat Casing** Longest Length Available Width / Clear (CL) / Fingerjoint (FJ) 2″ / 120″ (3048) / 204″ (5182) 3 1/2″ / 192″ (4877) / 200″ (5080) 4″ / 144″ (3658) / 200″ (5080) 4 1/2″ / 180″ (4572) / 156″ (3692) 6″ / 144″ (3658) / 200″ (5080) 13″ / 120″ (3048) / 120″ (3048)	W6274 W6330 W6332 W6335 W6344 W6390
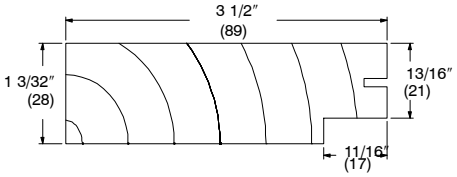	**5/4 Flat Casing – Trimline Patio Door** Top – 3 1/2″ width (with screen track kerf and backrabbet) Longest Length Available 152″ (3861)	W1074
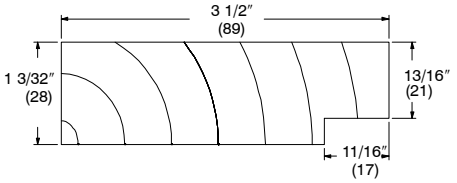	**5/4 Flat Casing – Trimline Patio Door** Side – 3 1/2″ width (with backrabbet) Longest Length Available 112″ (2845)	W1076
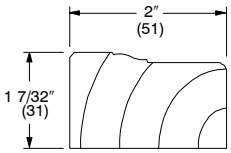	**Brick Mould Casing** Longest Length Available CL 156″ (3962) FJ 206″ (5232)	W1047
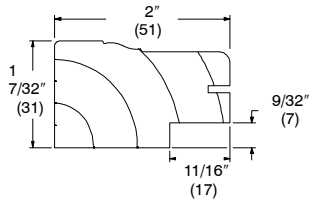	**Brick Mould Casing – Wood Trimline Patio Door** Top – (with screen track kerf and backrabbet) Longest Length Available 143″ (3632)	W1053
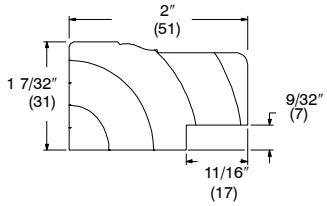	**Brick Mould Casing – Wood Trimline Patio Door and French Door Transom DG** Side – (with backrabbet) Longest Length Available 150″ (3810)	W1052
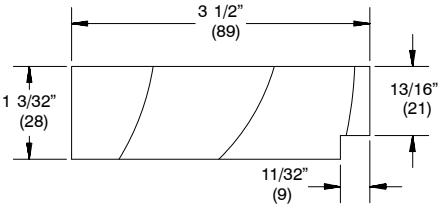	**5/4 Flat Casing – 3 1/2″ Width UOFD, UIFD, USFD, SPD, FDTR, DGTR, CDIST, CD** Longest Length Available 180″ (4572)	W1122

EXTERIOR WOOD PARTS

NOTE: Stucco casing is **not** available for head jamb application.

ILLUSTRATION *NOT TO SCALE*	DESCRIPTION	PROFILE NUMBER
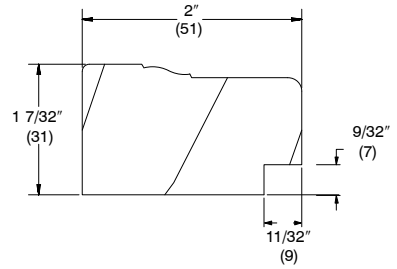	**Brick Mould Casing – Inswing French Door, French Door Transom (In Sash), Sliding French Door, Outswing French Door Arch Top French Door, Sliding Patio Door** Longest Length Available 148″ (3759)	W6533
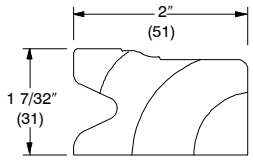	**Stucco Casing** Longest Length Available 204″ (5182)	W1039
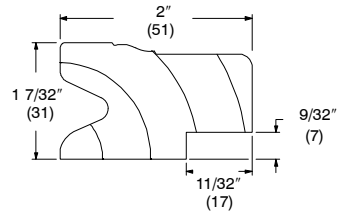	**Stucco Casing – Sliding and Ultimate French and Trimline Patio Door** Side – (with backrabbet) Longest Length Available 96″ (2438)	W1049
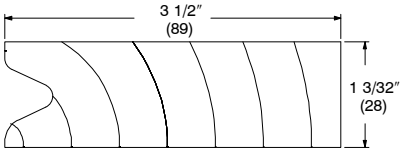	**Stucco Casing, Flat** 3 1/2″ width Longest Length Available 120″ (3048)	W1035
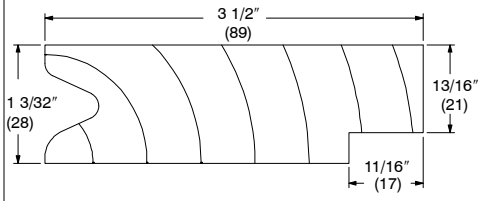	**Stucco Casing, Flat – Sliding and Ultimate French and Trimline Patio Door** Side – 3 1/2″ width (with backrabbet) Longest Length Available 120″ (3048)	W1030

OBSOLETE WOOD PARTS

When ordering replacement wood parts specify:

1. product type;
2. call number or rough opening;
3. profile number;
4. length;
5. finish.

ILLUSTRATION *NOT TO SCALE*	DESCRIPTION	PROFILE NUMBER
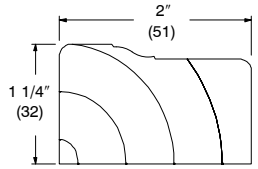	**6/4 Brick Mould Casing** Discontinued in 1994	W1038 NA Replace with W1047
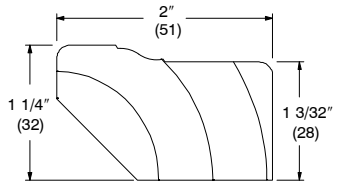	**Stucco Casing** Discontinued in 1993	NA Replace with W1039
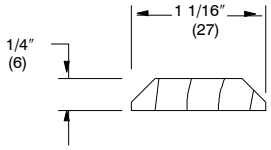	**Mullion Casing – Stack & Strip** Discontinued in 1993	W1241 NA
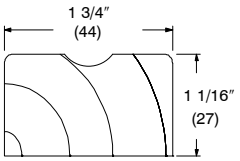	**Fluted Casing – Wood Glider** Used between 1970 – 1988	MM36 NA
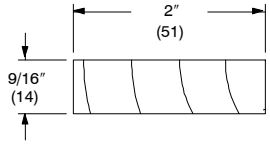	**2″ Jamb Extension** Terrace Door – head jamb or stationary side jamb Inswing French Door (pre– 5/98) – head jamb or stationary side jamb	W6270
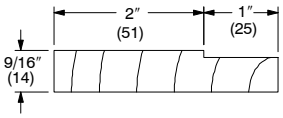	**2″ Jamb Extension** Terrace Door – operating side jambs Inswing French Door (pre– 5/98) – operating side jambs	W7228
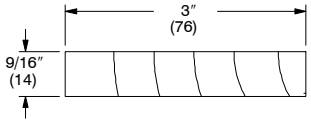	**3″ Jamb Extension** Terrace Door – head jamb or stationary side jamb Inswing French Door (pre– 5/98) – head jamb or stationary side jamb	W6310
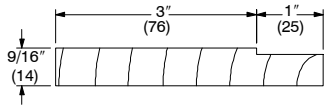	**3″ Jamb Extension** Terrace Door – operating side jambs Inswing French Door (pre– 5/98) – operating side jambs	W7229

OBSOLETE WOOD PARTS

ILLUSTRATION *NOT TO SCALE*	DESCRIPTION	PROFILE NUMBER
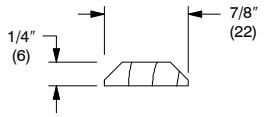	**Mullion Trim** Terrace Door Inswing French Door	W1195
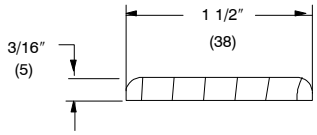	**Mullion Trim** Outswing French Door Safe-T-Plus Patio Door Double Hung Interior (Optional) French Door Transoms	W1223 (NA Replace with W1242)
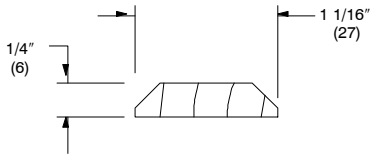	**Mullion Trim** Terrace Door, French Door	W1241
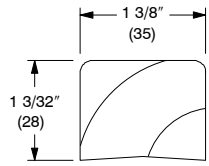	**Mullion Casing** Double Hung	W1032
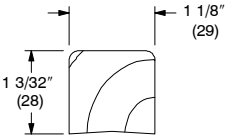	**Mullion Casing** French Door	W1096
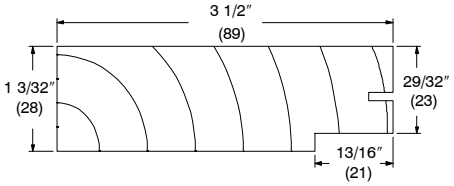	**5/4 Flat Casing – Safe-T-Plus Patio Door** Top – 3 1/2″ width (with screen track kerf and backrabbet)	W1070
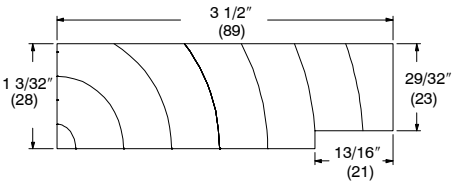	**5/4 Flat Casing – Safe-T-Plus Patio Door** Side – 3 1/2″ width (with backrabbet)	W1072
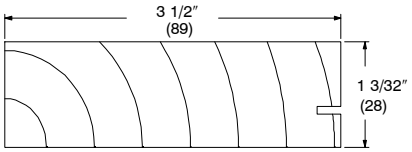	**5/4 Flat Casing – Terrace Door** Top – 3 1/2″ width (with screen track kerf)	W1060

OBSOLETE WOOD PARTS

ILLUSTRATION *NOT TO SCALE*	DESCRIPTION	PROFILE NUMBER
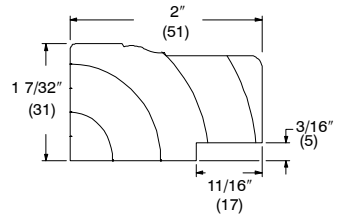	**Brick Mould Casing – Safe-T-Plus Patio Door** Side – (with backrabbet)	W1055
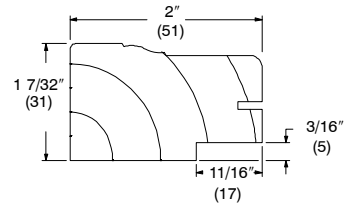	**Brick Mould Casing – Safe-T-Plus Patio Door** Top – (with screen track kerf and backrabbet)	W1057
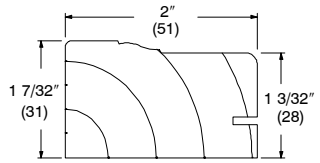	**Brick Mould Casing – Terrace Door** Top – (with screen track kerf)	W1058
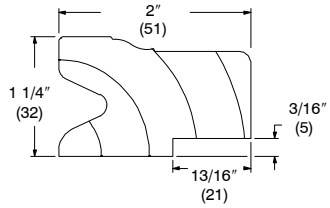	**Stucco Casing – Safe-T-Plus Patio Door** Side – (with backrabbet)	W1046
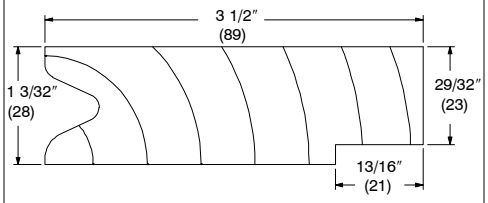	**Stucco Casing, Flat – Safe-T-Plus Patio Door** Side – 3 1/2″ width (with backrabbet)	W1033

INSTALLATION ACCESSORIES

When ordering installation accessories specify:

1. part number;
2. description;
3. length (if applicable).

ILLUSTRATION *NOT TO SCALE*	DESCRIPTION	COLOR	PART NO.
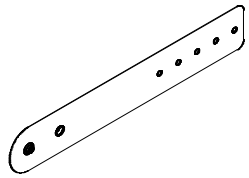	**Installation Bracket – 6 3/8″** MISC 048 *Includes #7x5/8″ Phillips flathead wood screws* *For URCA, #8x1/2″screws will be included (11800502)* Each pkg. 100 pkg. 250		11850048 11850052 11850053
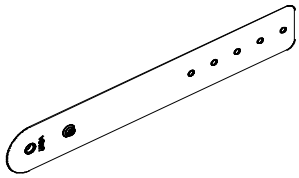	**Installation Bracket – 9 3/8″** MISC 076 *Includes #7x5/8″ Phillips flathead wood screws* *For URCA, #8x1/2″ screws will be included (11800502)* Each pkg. 100 pkg. 250		11850047 11850050 11850051
	Installation Bracket – 15 3/8″ MISC 0500 *Includes #7X5/8″ Phillips flathead wood screws* Each pkg. 100		11850040 11850041
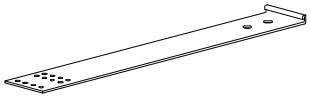	**Structural Masonry Brackets** MISC 1199 6″ Each 10″		11860012 11860013
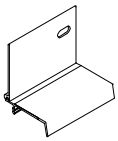	**Hinged Vinyl Nailing Fin/Drip Cap** V119 Clad units without casing 144″ (3658) NOTE: Drip cap lip is clear.	BG	16217199
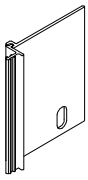	**Hinged Jamb Nailing Fin** V104 Clad Units 144″ (3658)	BG	16217399
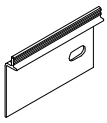	**Hinged Sill Nailing Fin** V084 144″ (3658)	BG	16217299
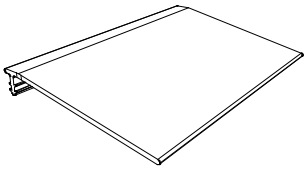	**Hinged Jamb/Sill Nailing Fin** V112 144″ (3658) NOTE: For Bows and Bays	BG	16000598

INSTALLATION ACCESSORIES

ILLUSTRATION *NOT TO SCALE*	DESCRIPTION	COLOR	PART NO.
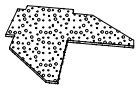	**Foam Corner Gasket – Nailing Fin** Adhesive backed Package of 4	WH	11869519
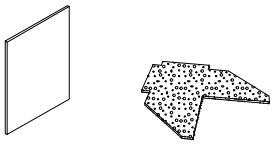	**Foam Corner Gasket Set – Round Tops** Adhesive backed *Includes* *2 – 90 degree gaskets* *4 – Nailing fin connectors*		11869509
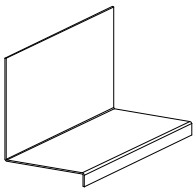	**Drip Cap (Aluminum Flashing)** A100 Optional with all wood and clad units with casing 150″ (3810)	SW BZ BN PB EG	18803599 15227999 15227799 15227899 15227650
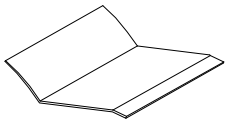	**Drip Cap, (Vinyl)** V226 Optional for wood Round Top units Specify length	BG	15223000
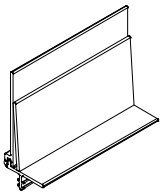	**Hinged Vinyl Nailing Fin** V110 Flexible vinyl fin used for clad Round Tops 144″ (3658) 240″ (6096)	BG	16000612 16000620
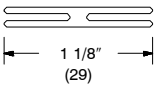	**1″ Mullion Expander** A107 150″ (3810)	SW BZ BN PB EG	18801400 18601330 18601310 18601320 18601340
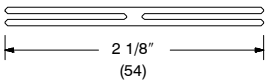	**2″ Mullion Expander** A108 150″ (3810)	SW BZ BN PB EG	18601395 18601380 18601360 18601370 18601390
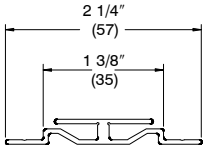	**1″ Mullion Expander** With offset mounting tabs A118 150″ (3810)	SW BZ BN PB EG	18801000 18601630 18601610 18601620 18601640
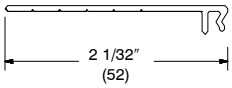	**2″ Frame Expander** A110 150″ (3810) NOTE: Must also use accessory kerf weather strip – frame.	SW BZ BN PB EG	18601099 18601080 18601060 18601070 18601090

* Please reference the Select Color Chapter (chapter 25) for select color part numbers. (Available online only).

INSTALLATION ACCESSORIES

ILLUSTRATION *NOT TO SCALE*	DESCRIPTION	COLOR	PART NO.
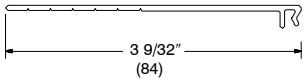	**3″ Frame Expander** A109 150″ (3810) NOTE: Must also use accessory kerf weather strip – frame.	SW BZ BN PB EG	18800860 18601030 18601010 18601020 18601040
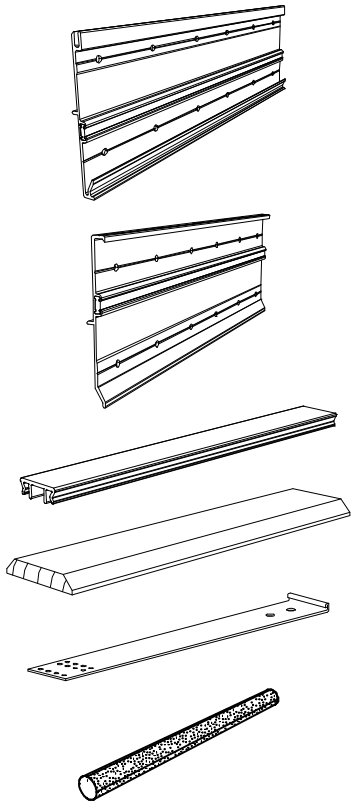	**3/8″ Mullion Reinforcement System** 150″ lineal package Wood Clad *Includes:* *1 – Mullion reinforcement – head jamb or sill 16075000* *1 – Mullion reinforcement – sill or jamb 16074000* *1 – Mullion trim – W1242* *clad – interior* *wood – interior and exterior* *1 – 3/8″ mullion cover – clad only* *SW – 18800980* *BZ – 18601430* *PB – 18601420* *BN – 18601410* *EG – 18601440* *4 – Structural masonry brackets* *6″ – 11860012* *10″ – 11860013* *1 – Foam backer rod 10500228* *3/4″ diameter – clad only* *1 – Set of installation instructions* NOTE: All screws needed for installation are included.	 SW BZ PB BN EG	 11873100 11873145 11873143 11873142 11873141 11873144
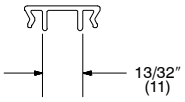	**3/8″ Mullion Cover** A117 150″ (3810) NOTE: Must also use accessory kerf weather strip – frame.	SW BZ PB BN EG	18800980 18601430 18601420 18601410 18601440
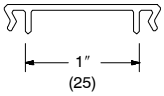	**1″ Mullion Cover** A111 150″ (3810) NOTE: Must also use accessory kerf weather strip – frame.	SW BZ PB BN EG	18800880 18600630 18600620 18600610 18600640
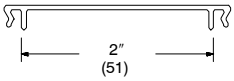	**2″ Mullion Cover** A112 150″ (3810) NOTE: Must also use accessory kerf weather strip – frame.	SW BZ PB BN EG	18800900 18600680 18600670 18600660 18600690

* Please reference the Select Color Chapter (chapter 25) for select color part numbers. (Available online only).

INSTALLATION ACCESSORIES

ILLUSTRATION *NOT TO SCALE*	DESCRIPTION	COLOR	PART NO.
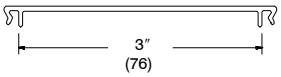	**3″ Mullion Cover** A113 150″ (3810) NOTE: Must also use accessory kerf weather strip – frame.	SW BZ PB BN EG WH	18800920 18600730 18600720 18600710 18600740 18600700
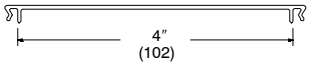	**4″ Mullion Cover** A114 150″ (3810) NOTE: Must also use accessory kerf weather strip – frame.	SW BZ PB BN EG	18800940 18600780 18600770 18600760 18600790
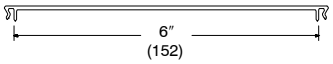	**6″ Mullion Cover** A116 150″ (3810) NOTE: Must also use accessory kerf weather strip – frame.	SW BZ PB BN EG	18800960 18600830 18600820 18600810 18600835
	Side Trim A148 Applied around entire unit perimeter to enclose openings at the end of space mullions. 150″ (3810) NOTE: Must also use accessory kerf weather strip – frame.	SW BZ PB BN EG	18801440 15224830 15224820 15224810 15224840
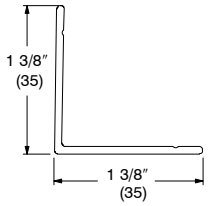	**Corner Cover** A119 For clad Casemaster / Awning sash to sash corner units 150″ (3810)	SW BZ PB BN EG	18801180 18600886 18600884 18600882 18600888
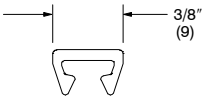	**Mullion Cap** A104 150″ (3810)	SW BZ PB BN EG	18800840 18600499 18600399 18600299 18600599
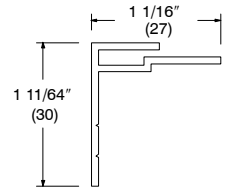	**90° Frame Expander** A120 150″ (3810)	SW BZ PB BN EG	18801013 18601230 18601220 18601210 18601240

* Please reference the Select Color Chapter (chapter 25) for select color part numbers. (Available online only).

INSTALLATION ACCESSORIES

ILLUSTRATION *NOT TO SCALE*	DESCRIPTION	COLOR	PART NO.
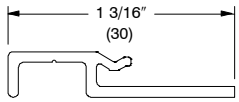	**Sill Adapter** A129 NOTE: For use with A130 150″ (3810)	SW BZ PB BN EG	18804599 18601800 18601790 18601780 18601810
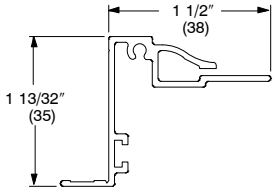	**Adjustable Clad Brick Mould Casing** A130 150″ (3810)	SW BZ PB BN EG	18802205 18601720 18601710 18601700 18601725
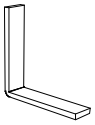	**Corner Key – Adjustable Brick Mould Casing** Package of 50	Mill Finish	02010232
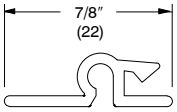	**Extender – Jamb Extension** A126 150″ (3810) NOTE: Must also use accessory kerf weather strip – frame.	SW BZ PB BN EG	18714099 18601280 18601270 18601260 18601290
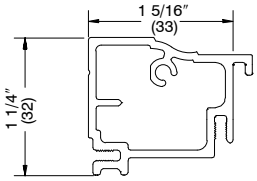	**Clad Brick Mould Casing** A898 144″ (3658) NOTE: Must also use accessory kerf weather strip – frame.	SW BZ PB BN EG	18802170 18613734 18613724 18613714 18613744
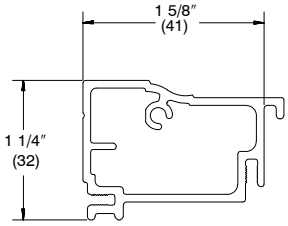	**Clad Brick Mould Casing** A228 192″ (4877) NOTE: Must also use accessory kerf weather strip – frame.	SW BZ PB BN EG	18801500 18612897 18612797 18612697 18612997
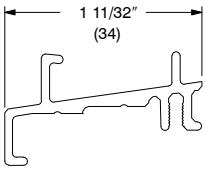	**Clad Casing – Subsill** A246 192″ (4877)	SW BZ PB BN EG	18801540 18614999 18614899 18614799 18615099

* Please reference the Select Color Chapter (chapter 25) for select color part numbers. (Available online only).

INSTALLATION ACCESSORIES

ILLUSTRATION *NOT TO SCALE*	DESCRIPTION	COLOR	PART NO.
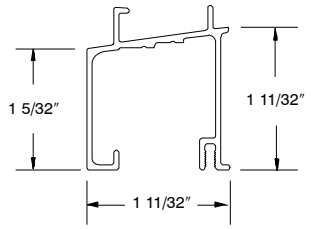	**Simulated Thick Sill** A217 200″ (5080)	SW BZ PB BN EG	18801968 18565399 18565299 18565199 18565499
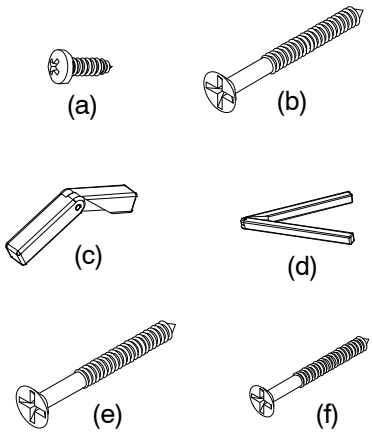	**Field Applied CBMC Package** **Rectangular** 12–#8x5/8″ Phillips Panhead Screws (a) 5–#8 x 1 1/2″ Phillips Flathead Screws (b) 1–Instruction		11850119
	Field Applied CBMC Package **Round Top** 3–2″ Pivoting Corner Key (c) 2–6″ Pivoting Corner Key (d) 12–#8x5/8″ Phillips Panhead Screws (a) 3–#8x1 1/2″ Phillips Flathead Screws (b) 7–#7x5/8″ Phillips Flathead Screws (e) 1–Instruction		11850118
	Field Applied CBMC Package **Polygon** 3–2″ Pivoting Corner Key (c) 2–6″ Pivoting Corner Key (d) 3–#8x2″ Phillips Flathead Screws (f) 12–#8x5/8″ Phillips Panhead Screws (a) 3–#8x1 1/2″ Phillips Flathead Screws (b) 7–#7x5/8″ Phillips Flathead Screws (e) 1–Instruction		11850123
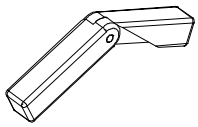	**2″ Pivoting Corner Key**		11870477

* Please reference the Select Color Chapter (chapter 25) for select color part numbers. (Available online only).

INSTALLATION ACCESSORIES

ILLUSTRATION *NOT TO SCALE*	DESCRIPTION	COLOR	PART NO.
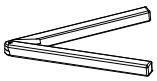	**6″ Pivoting Corner Key** NOTE: For angles sharper than 45°		11870479
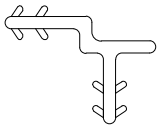	**Connecting Barb** V087 150″ (3810) 58″ (1473)		16000600 16000601
	Jamb / Sill Nailing Fin V499 Optional for Clad casing 150″ (3810) 200″ (5080)		16217698 16217699
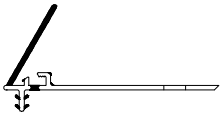	**Radius Nailing Fin** V088 Optional for Clad casing 150″ (3810)		16000599
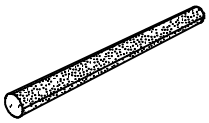	**Accessory Kerf Weather Strip – Frame** MISC 1242 Specify length 5/32″ diameter	BG	15910100
	Foam Mulling Tape MISC 568 100′ 96″ (2438)	BK BK	11406224 11869508
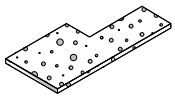	**Foam Gasket, Sill Horn** MISC 1248 Package of 2	GY	10500214
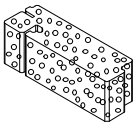	**Foam Plug**	WH	10500002
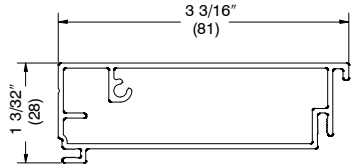	**Clad Flat Casing** A243 192″ (4877) NOTE: Must also use accessory kerf weather strip – frame.	SW BZ PB BN EG	18801520 18614399 18614299 18614199 18614499
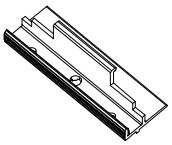	**Clad Flat Casing Fastening Clip** A244		18614502

* Please reference the Select Color Chapter (chapter 25) for select color part numbers. (Available online only).

INSTALLATION ACCESSORIES

ILLUSTRATION *NOT TO SCALE*	DESCRIPTION	COLOR	PART NO.
	**Exterior Clad Touch Up Paint – Brush*** 6 oz.	SW BZ PB BN EG	01530322 01530326 01530323 01530325 01530324
	Touch Up Paint Ultrex Sill	BG	11406026
	Interior Painted Finish Touch Up Paint .75 oz bottle	WH	11401906
	Clear Interior Finish Touch Up .75 oz bottle	CL	11401918
	**Coil Stock, 18″ Width** .024 roll form aluminum supplied in 50 foot rolls, colors listed are per side (example – #15221312 has 1 bronze side and 1 brown side). 12″ and 24″ widths are not available.	BZ/BN AR/PB EG/WB SW/FV SW FV EB/DB SR/CO HS/SA CS/CG CC/CU CB	15221312 15221311 15221309 N/A 15221314 15221315 15221313 15221316 15221318 15221320 15221322 15221324
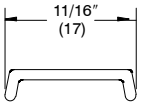	**Field Service Mullion Clip Cap** (For direct mullion) A334 150″ (3810)	SW BZ PB BN EG	18609660 18609640 18609630 18609620 18609650
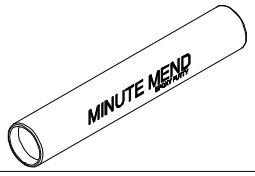	**Minute Mend Putty**		11410007
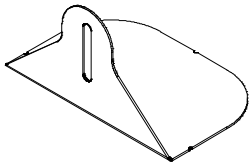	**Jamb Alignment Bracket** Doors 1 5/8″ (Jamb Depth ≤ 4 13/16″) 3 5/8″ (Jamb Depth 4 13/16″ – 6 13/16″) 6 5/8″ (Jamb Depth 6 13/16″ – 9 13/16″) *NOTE: Jamb depth applies to only jamb extensions applied to the interior. Standard length (1 5/8″) is used on all inswing doors.*		11841016 11841017 11841018
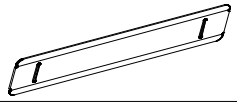	**Jamb Alignment Bracket Receiver** Doors		11841002

* Please reference the Select Color Chapter (chapter 25) for select color part numbers. (Available online only).

INSTALLATION ACCESSORIES

ILLUSTRATION *NOT TO SCALE*	DESCRIPTION	COLOR	PART NO.
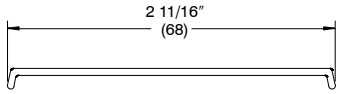	**Field Service Mullion Clip Cap** (For 2″ mullion) A320 150″ (3810)	SW BZ PB BN EG	18609599 18609399 18609299 18609199 18609499
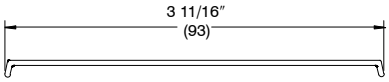	**Field Service Mullion Clip Cap** (For 3″ mullion) A331 150″ (3810)	SW BZ PB BN EG	18609760 18609740 18609730 18609720 18609750
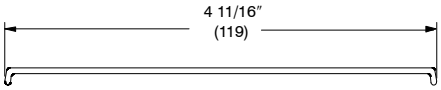	**Field Service Mullion Clip Cap** 4″ (102) A332 150″ (3810)	SW BZ PB BN EG	18609860 18609840 18609830 18609820 18609850
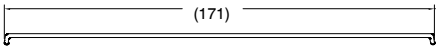	**Field Service Mullion Clip Cap** 6″ (152) A1487 150″ (3810)	SW BZ PB BN EG	18881010 18881006 18881004 18881002 18881008
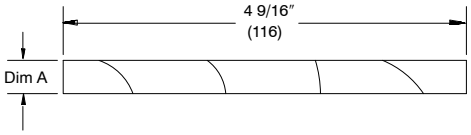	**Stud Pocket and Space Mull Blocking** Width / Dim A W6016 3/8 .375 W6128 1 .969 W6271 2 1.969 W8917 2 2.000 W6304 3 2.969 W6466 4 3.969		32249310 32249312 32249314 32249336 32249316 32249318
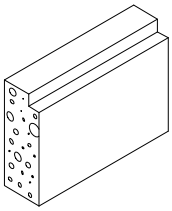	**Foam Sealant Block for Space Mull and Stud Pocket** 96″ (2438)		10500018

INSTALLATION ACCESSORIES

ILLUSTRATION *NOT TO SCALE*	DESCRIPTION	COLOR	PART NO.
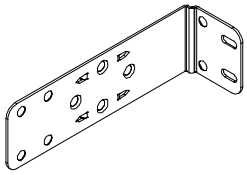	**Structural Bracket, 4 9/16″**	Each 50/Box 100/Box	11860036 11860037 11860038
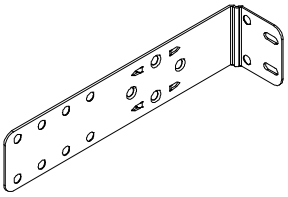	**Structural Bracket, 6 9/16″**	Each 50/Box 100/Box	11860032 11860033 11860034

INSTALLATION ACCESSORIES

ILLUSTRATION *NOT TO SCALE*	DESCRIPTION	COLOR	PART NO.
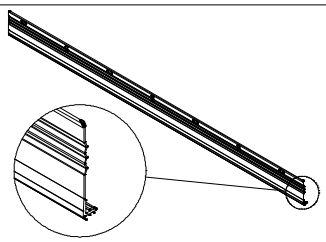	**Aluminum Nail Fin** 96″ (2438)		16212699
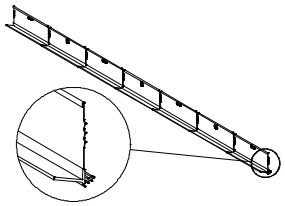	**Aluminum Nail Fin – Radius Units** 96″ (2438)		16214596
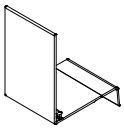	**Hinged Drip Cap** Aluminum Nail Fin V1770, 150″ (3810)		16213150
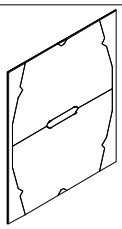	**Flat Gasket (Pair)** Aluminum Nail Fin Splicing Gasket		11869826
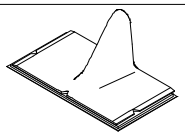	**Preformed Corner Gasket** Aluminum Nail Fin		10500422

INSTALLATION ACCESSORIES

ILLUSTRATION *NOT TO SCALE*	COLOR	PART NO.	
Silicone Tubes	(Standard)	Each	Case (20)
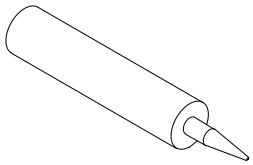	BG	11407078	N/A
	BN	11407051	11407096
	SW	11407102	11407089
	CL	11407092	N/A
	PB	11407052	11407097
	BZ	11407053	11407098
	EG	11407054	11407099
	(Select)	Each	Case (20)
	AR	11407050	11407095
	FV	11407100	N/A
	WB	11407101	N/A
	EB	11407058	N/A
	DB	11407103	N/A
	CS	11407200	N/A
	CU	11407133	N/A
	CB	11407134	N/A
	CO	11407135	N/A
	CG	11407136	N/A
	CC	11407137	N/A
	HS	11407138	N/A
	SA	11407139	N/A
	SR	11407140	N/A

SCREEN ACCESSORIES

ILLUSTRATION *NOT TO SCALE*	DESCRIPTION	OPER./ COLOR	PART NO.
	**Screen Cloth, Fiberglass Mesh** 36″ x 600′ 48″ x 300′ 72″ x 300′	Charcoal	11253600 11254800 11257200
	Screen Cloth, High Transparency Screen Mesh 36″ x 300′ 48″ x 300′ 72″ x 300′	Charcoal	11259236 11259248 11259272
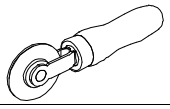	**Spline Roller** Tool for rescreening		02590541
	Spline, Screen for Upgraded Magnum Screen V2176 – .150 inch diameter, foam Specify lineal feet needed	Black	15221496
	Spline, Screen for Standard Screen V201 – .140 inch diameter, foam Specify lineal feet needed	Black	15221488

ACCESSORIES–ENERGY PANELS COMBOS

ENERGY PANEL AND COMBINATION PARTS

Energy panels and combination units are attached with the current style turn buttons. Discontinued black turn buttons have been replaced by brown

When ordering energy panels parts specify quantity, part number, color and description.

ILLUSTRATION *NOT TO SCALE*	DESCRIPTION
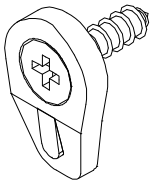	**Turn Button** All turn buttons include a #8x3/4″ SS full thread screw

Color	Each	Pkg of 8	Pkg of 50	Pkg of 100
SW	11869294	11869454	11869314	11869320
Clear	11869309	11869455	11869315	11869321
Pebble	11869292	11869452	11869312	11869318
Bronze	11869291	11869451	11869311	11869317
Brown	11869293	11869453	11869313	11869319
Arctic White	11869290	11869450	11869310	11869316

NOTE: Energy panels for UDH, USH, MDH, MSH, MTH, UGL are attached with metal turn buttons. When ordering replacement parts specify size, color of surround and glass type.

ILLUSTRATION *NOT TO SCALE*	DESCRIPTION	COLOR	PART NO.
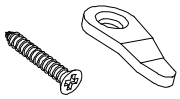	**Turn Button** *with #4″x 3/4″screw (11800334)*	metal	02580411
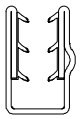	**Energy Panel Surround, Aluminum Profile** A155 Stile and bottom rail For single strength glass – 3/32″ (2) Available in 150″ (3810) length	SW BZ PB BN	15246299 15243399 15243299 15243199
	Energy Panel Surround, Aluminum Profile A157 Stile and bottom rail For double strength glass – 1/8″ (3) Available in 150″ (3810) length	SW BZ PB BN	15246199 15244299 15244199 15244099
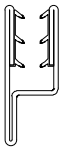	**Energy Panel Surround, Aluminum Profile** A156 Top rail For single strength glass – 3/32″ (2) Available in 150″ (3810) length	SW BZ PB BN	15246099 15243799 15243699 15243599
	Energy Panel Surround, Aluminum Profile A158 Top rail For double strength glass – 1/8″ (3) Available in 150″ (3810) length	SW BZ PB BN	15246399 15244799 15244699 15244599

END CAPS AND LINEAL CAPS

ILLUSTRATION *NOT TO SCALE*	DESCRIPTION	COLOR	PART NO.
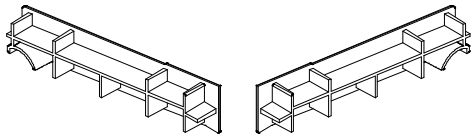	**Subsill End Cap for A1453** *Right Hand or Left Hand.* *Each part number contains one cap.*		Right Hand
		BZ	18812306
		SW	18812310
		EG	18812308
		PB	18812304
		BN	18812302
			Left Hand
		BZ	18812307
		SW	18812311
		EG	18812309
		PB	18812305
		BN	18812303
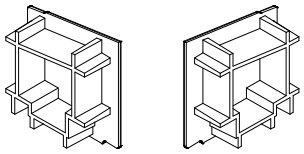	**Subsill End Cap for A217** *Right Hand or Left Hand.* *Each part number contains one cap.*		Right Hand
		BZ	18812106
		SW	18812110
		EG	18812108
		PB	18812104
		BN	18812102
			Left Hand
		BZ	18812107
		SW	18812111
		EG	18812109
		PB	18812105
		BN	18812103
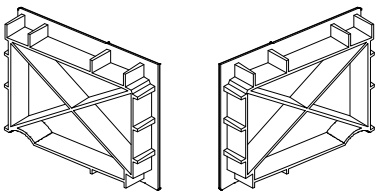	**Subsill End Cap for A1452** *Right Hand or Left Hand.* *Each part number contains one cap.*		Right Hand
		BZ	18812206
		SW	18812210
		EG	18812208
		PB	18812204
		BN	18812202
			Left Hand
		BZ	18812207
		SW	18812211
		EG	18812209
		PB	18812205
		BN	18812203
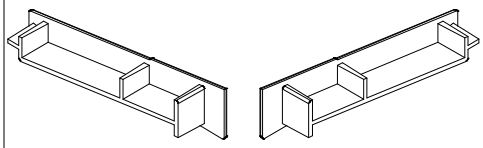	**Subsill End Cap for A1450** *Right Hand or Left Hand.* *Each part number contains one cap.*		Right Hand
		BZ	18812406
		SW	18812410
		EG	18812408
		PB	18812404
		BN	18812402
			Left Hand
		BZ	18812407
		SW	18812411
		EG	18812409
		PB	18812405
		BN	18812403
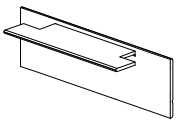	**Clad Flat Casing End Cap** A247	SW	18723099
		BZ	18615403
		PB	18615303
		BN	18615203
		EG	18615503

* Please reference the Select Color Chapter (chapter 25) for select color part numbers. (Available online only).

END CAPS AND LINEAL CAPS

ILLUSTRATION *NOT TO SCALE*	DESCRIPTION	COLOR	PART NO.
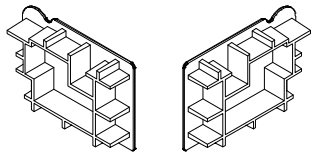	**Casing End Cap for A1442** *Right Hand or Left Hand.* *Each part number contains one cap.*	RH BG LH BG	10500370 10500371
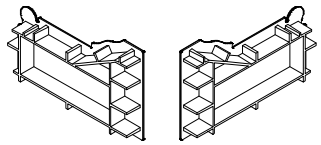	**Casing End Cap for A1440** *Right Hand or Left Hand.* *Each part number contains one cap.*	RH BG LH BG	10500372 10500373
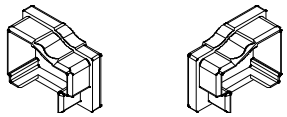	**CBMC End Plug** For Doors	BG RH BG LH BZ RH BZ LH	16218005 16218006 16218007 16218008
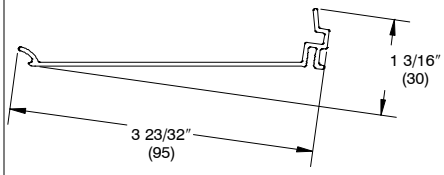	**A1458 Subsill Lineal Cap** For A1453 200″ (5080)	BZ SW EG PB BN	18815806 18815810 18815808 18815804 18815802
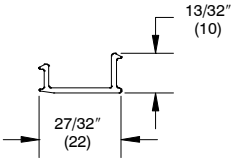	**A1462 Subsill Lineal Cap** For A217 200″ (5080)	BZ SW EG PB BN	18816206 18816210 18816208 18816204 18816202
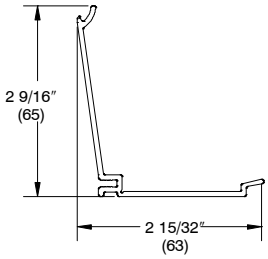	**A1460 Subsill Lineal Cap** For A1452 200″ (5080)	BZ SW EG PB BN	18816006 18816010 18816008 18816004 18816002
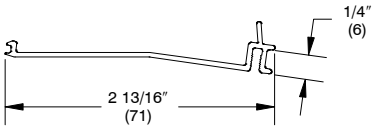	**A1463 Subsill Lineal Cap** For A1450 200″ (5080)	BZ SW EG PB BN	18816306 18816310 18816308 18816304 18816302
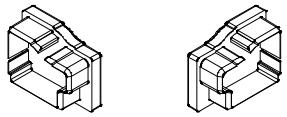	**End Plug for Radius BMC** For Doors	RH BG RH BZ LH BG LH BZ	10500273 10500275 10500274 10500276

* Please reference the Select Color Chapter (chapter 25) for select color part numbers. (Available online only).

OBSOLETE INSTALLATION ACCESSORIES

When ordering obsolete replacement installation accessories specify:

1. part number;
2. description;
3. length (if applicable).

ILLUSTRATION *NOT TO SCALE*	DESCRIPTION	COLOR	PART NO.
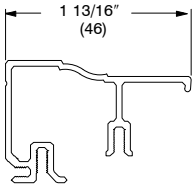	**Clad Brick Mould Casing – Head Jamb** A233 NOTE: Must also use accessory kerf weather strip – frame.		NA Replace with A232
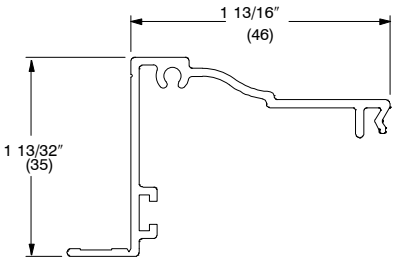	**Clad Brick Mould Casing** A128		NA
	**Drip Cap (Aluminum Flashing)** A101		NA
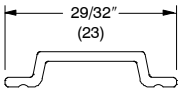	**Mullion Cap** A322		NA Replace with A334
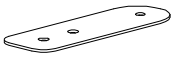	**Installation Bracket – 3″ Exterior** MISC 049		NA
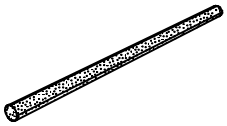	**Accessory Kerf Weather Strip – Subsill** MISC 1245		NA

OBSOLETE INSTALLATION ACCESSORIES

ILLUSTRATION *NOT TO SCALE*	DESCRIPTION	COLOR	PART NO.
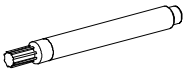	**Clad Touch Up Paint – Pen** .3 oz.		NA
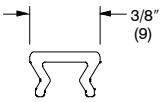	**Mullion Cap** A105 For clad Round Top units only NOTE: Must also use accessory kerf weather strip – frame.	BZ BN PB WH EG	NA replace with A104
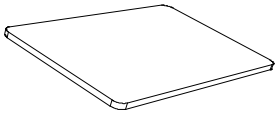	**End Cap – Clad Brick Mould Casing** MISC 1252 With adhesive tape. For door units	Mill Finish	NA
	Nailing Fin – Head Jamb and Jamb – Clad Brick Mould Casing V081 144″ (3658)	BG	(16000597) NA
	Nailing Fin – Sill and Subsill – Clad Brick Mould Casing V084 144″ (3658)	BG	16217299
ILLUSTRATION ***NOT TO SCALE***	**DESCRIPTION**	**COLOR**	**PART NO.**
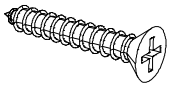	**Screw – Head Jamb to Jamb – Clad Brick Mould Casing** #8x1 1/4″ Phillips flathead screw	ZYD	11808116
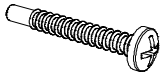	**Screw – Subsill to Jamb – Clad Brick Mould Casing** #8x1 1/4″ Phillips panhead lead point screw	ZYD	11800825
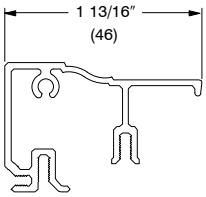	**Clad Brick Mould Casing** A232 192″ (4877) NOTE: Must also use accessory kerf weather strip – frame.	BZ WH BN PB EG	NA replace with A228 or A898
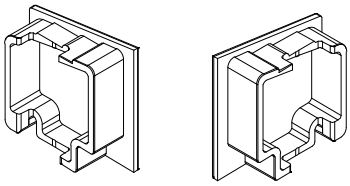	**Simulated Thick Sill – End Plug** NOTE: For use with A217 simulated thick sill.		NA