THESE DOORS ARE RATED FOR LARGE & SMALL MISSILE IMPACT. SHUTTERS ARE NOT REQUIRED.

Coastline Outswing French Door/Entry Door IZ4 (11')

APPROVAL APPLIES TO SINGLE (X) AND DOUBLE (XX) LEAF DOORS WITH OR WITHOUT SIDELITES.

SIDE LITES CAN BE ON ONE OR BOTH SIDES OF DOOR.

SEE SHEETS 2 & 3 FOR SINGLE OR DOUBLE DOORS DESIGN LOAD CAPACITIES.

SEE SHEET 4 FOR SINGLE STATIONARY PANEL LOAD CAPACITIES.

SEE SHEETS 5 & 6 FOR SIDELITE TO DOOR COMBINATIONS.

THE LOWEST VALUE FROM DOOR OR SIDELITE CAPACITY CHARTS

WILL APPLY TO ENTIRE SYSTEM.

DOORS APPROVED FOR INSTALLATIONS WHERE WATER INFILTRATION RESISTANCE IS REQUIRED.

SEE SHEET 7 FOR LIMITATIONS.

THIS PRODUCT HAS BEEN DESIGNED AND TESTED TO COMPLY WITH THE REQUIREMENTS OF THE 2020 (7TH EDITION)/2023 (8TH EDITION) FLORIDA BUILDING CODE INCLUDING HIGH VELOCITY HURRICANE ZONE (HVHZ).

1BY OR 2BY WOOD BUCKS & BUCK FASTENERS BY OTHERS, MUST BE DESIGNED AND INSTALLED ADEQUATELY TO TRANSFER APPLIED PRODUCT LOADS TO THE BUILDING STRUCTURE.

ANCHORS SHALL BE CORROSION RESISTANT, SPACED AS SHOWN ON DETAILS AND INSTALLED PER MANUF'S INSTRUCTIONS. SPECIFIED EMBEDMENT TO BASE MATERIAL SHALL BE BEYOND WALL DRESSING OR STUCCO.

A LOAD DURATION INCREASE IS USED IN DESIGN OF ANCHORS INTO WOOD ONLY.

ALL SHIMS TO BE HIGH IMPACT, NON-METALLIC AND NON-COMPRESSIBLE.

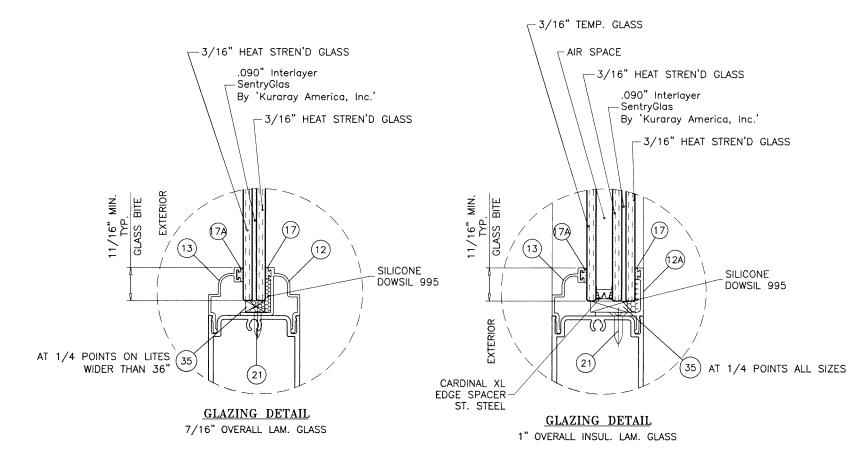
MATERIALS INCLUDING BUT NOT LIMITED TO STEEL/METAL SCREWS, THAT COME INTO CONTACT WITH OTHER DISSIMILAR MATERIALS SHALL MEET THE REQUIREMENTS OF THE 2020/2023 FLORIDA BLDG. CODE & ADOPTED STANDARDS.

THIS PRODUCT APPROVAL IS GENERIC AND DOES NOT PROVIDE INFORMATION FOR A SITE SPECIFIC PROJECT, i.e. LIFE SAFETY OF THIS PRODUCT, ADEQUACY OF STRUCTURE RECEIVING THIS PRODUCT AND SEALING AROUND OPENING FOR WATER INFILTRATION RESISTANCE ETC.

CONDITIONS NOT SHOWN IN THIS DRAWING ARE TO BE ANALYZED SEPARATELY, AND TO BE REVIEWED BY BUILDING OFFICIAL.

DESIGN LOADS SHOWN ARE BASED ON 'ALLOWABLE STRESS DESIGN (ASD)'.

MANUFACTURER'S LABEL SHALL BE LOCATED ON A READILY VISIBLE LOCATION IN ACCORDANCE WITH SECTION 1709.9.3 OF FLORIDA BUILDING CODE. LABELING TO COMPLY WITH SECTION 1709.9.2.



Sealed: 7/25/2023

- CONTRACTOR TO BE RESPONSIBLE FOR THE SELECTION, PURCHASE AND INSTALLATION OF THIS PRODUCT BASED ON THIS PRODUCT EVALUATION PROVIDED HE/SHE DOES NOT DEVIATE FROM THE CONDITIONS DETAILED ON THIS DOCUMENT.
- B- THIS PRODUCT EVALUATION DOCUMENT WILL BE CONSIDERED INVALID IF ALTERED BY ANY MEANS.
- SITE SPECIFIC PROJECTS SHALL BE PREPARED BY A FLORIDA REGISTERED ENGINEER OR ARCHITECT WHICH WILL BECOME THE ENGINEER OF RECORD (E.O.R.) FOR THE PROJECT AND WHO WILL BE RESPONSIBLE FOR THE PROPER USE OF THE P.E.D. ENGINEER OF RECORD, ACTING AS A DELEGATED ENGINEER TO THE P.E.D. ENGINEER SHALL SUBMIT TO THIS LATTER THE SITE
- D-THIS P.E.D. SHALL BEAR THE DATE AND ORIGINAL SEAL AND SIGNATURE OF THE PROFESSIONAL ENGINEER OF RECORD THAT PREPARED IT.



3538) -6978

 AL-FAROOQ CORPORATION

 ENGINEERS & PRODUCT DEVELOPMENT

 9360 SUNSET DRIVE, SUITE 220

 MIAMI, FLORIDA 33173
 (C.A.N. 3538)

 TEL. (305) 264-8100
 FAX. (305) 262-6978

124 Door Door/Entry

Ave. 401 State 56763 430 Ext. 2143

ż

ARVIN @ 100, MN. 386-14 PO Box 1 Warroad, Tel. (218) 3 Ì

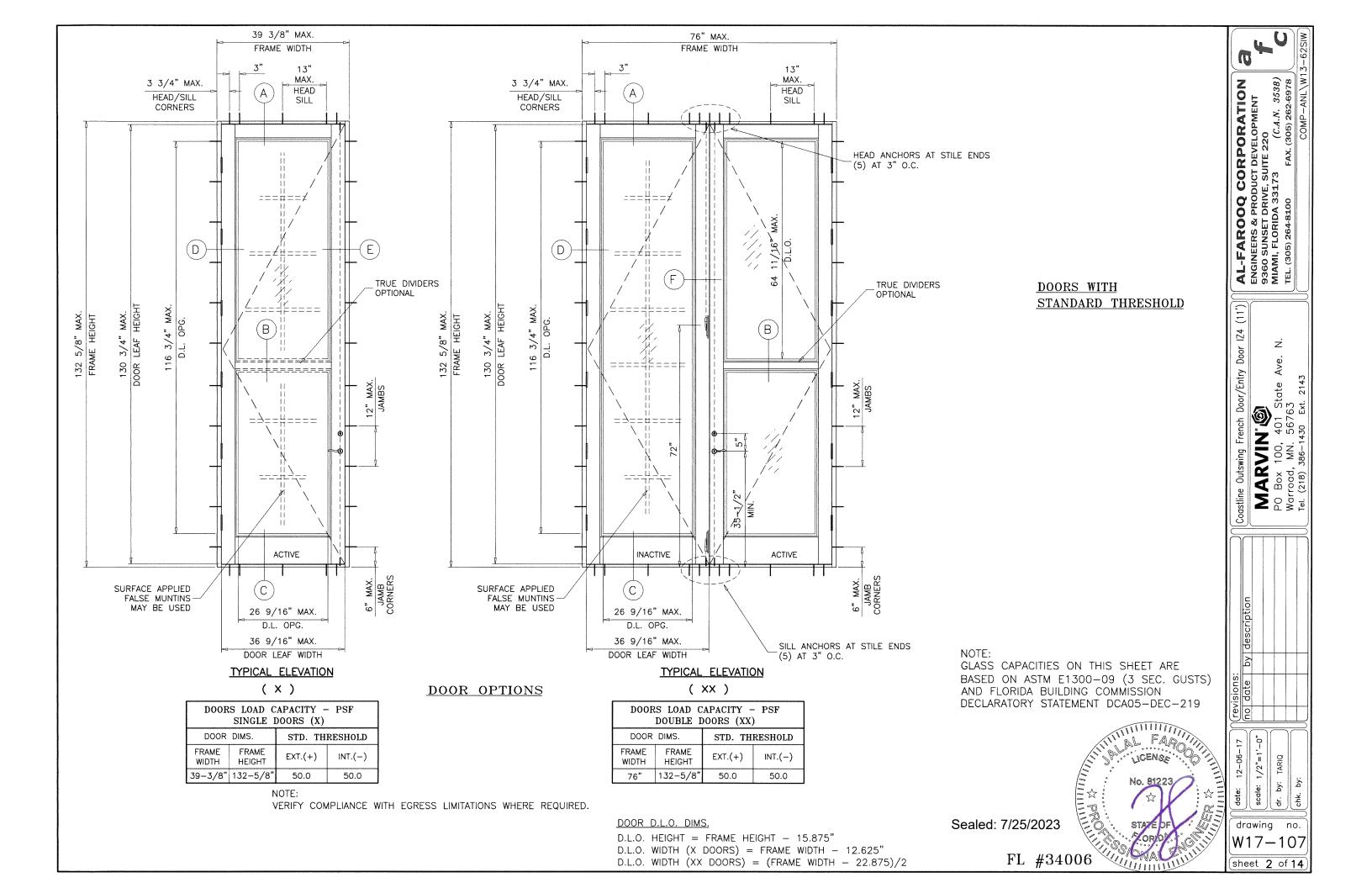
Outswing

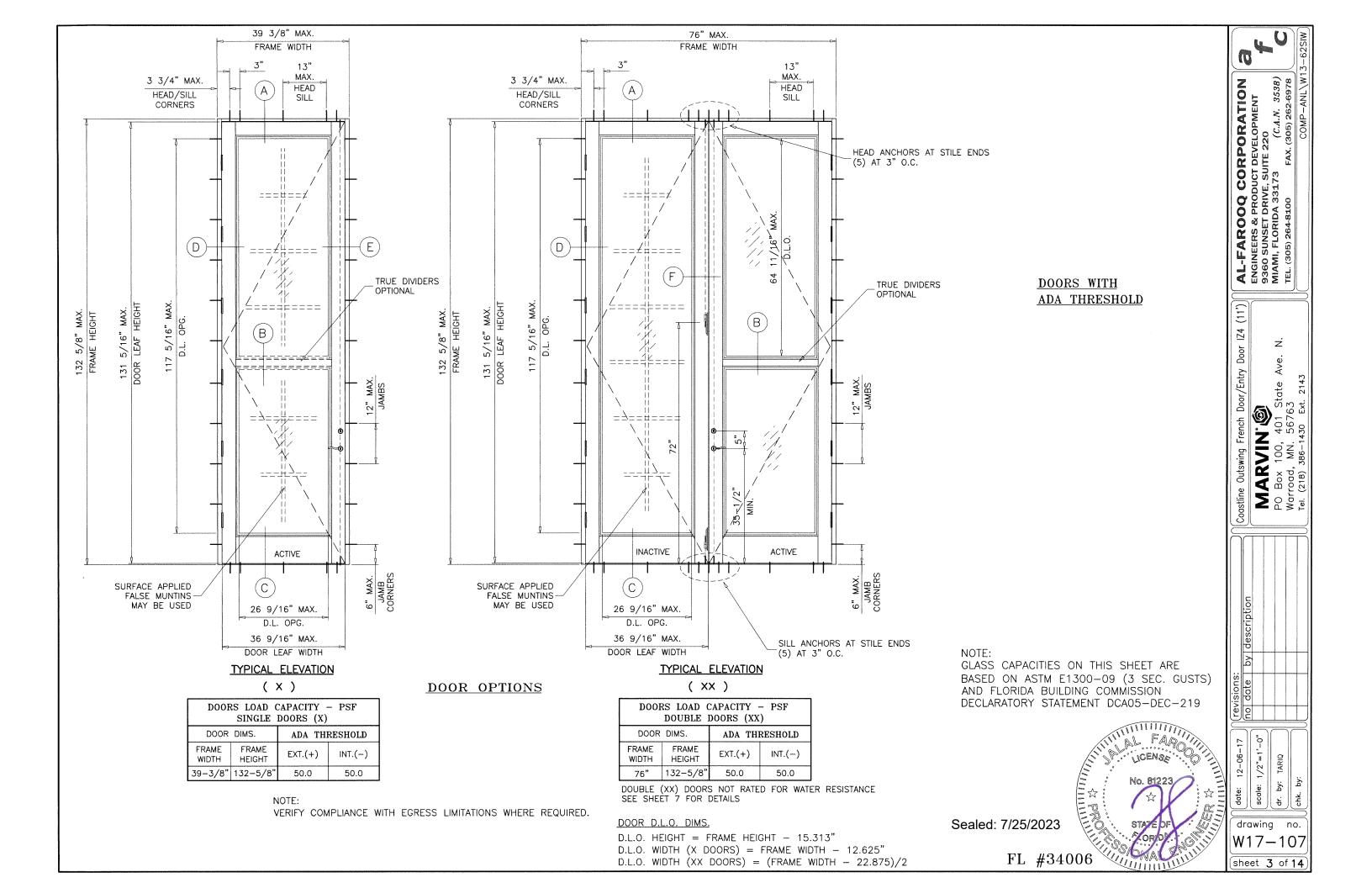
stline

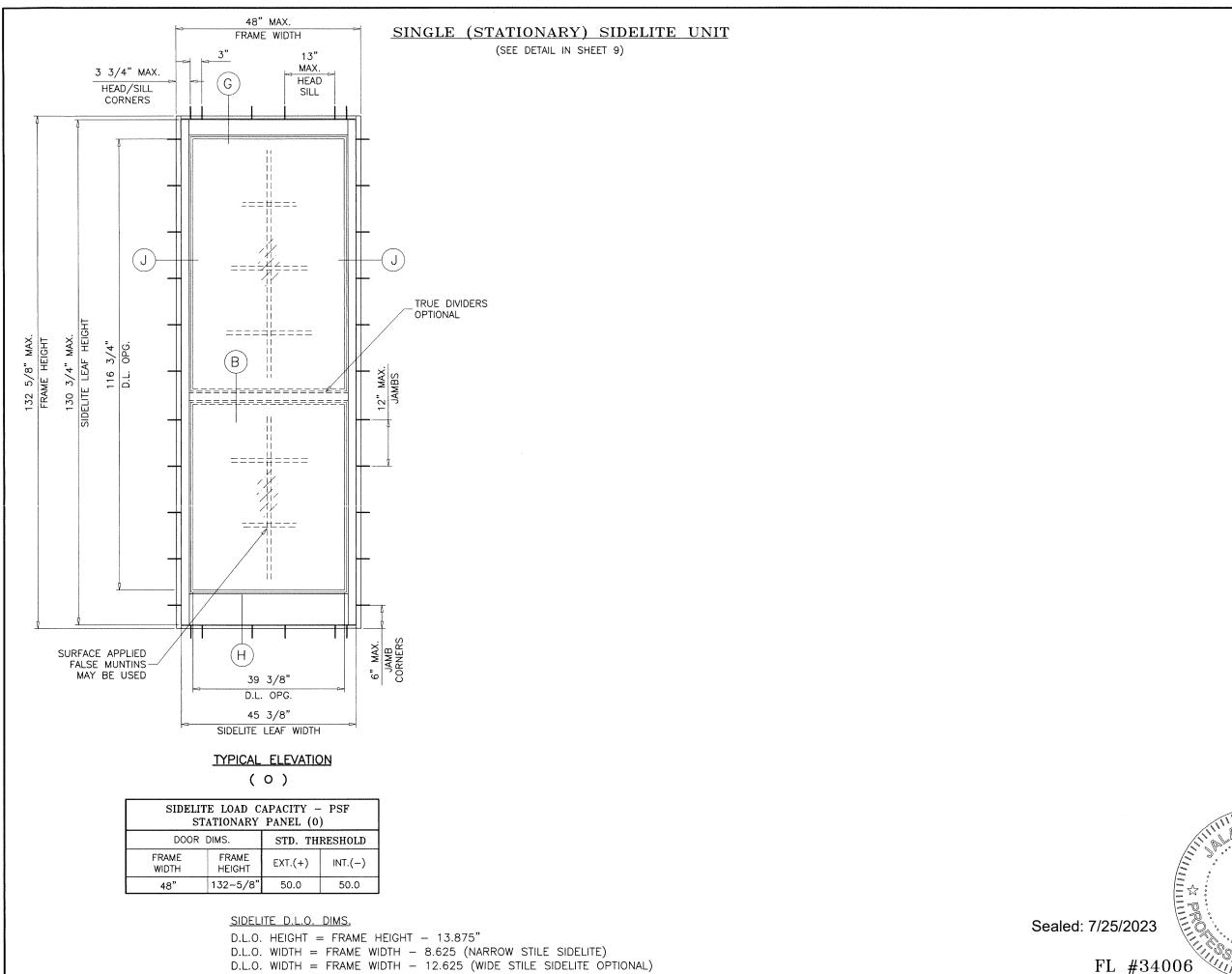
description COMPANY NAME UPDATED TO 202 UPDATED TO 202 islo... date 12.10.18 08.31.27

0 4 8 0 12-06-3/8" by: scale: 4

drawing no. W17-107 sheet 1 of 14







FL #34006

1/2"=1'-0" 12-06-17 ا څخ ا 유 | 유 |

revisions: no date by description

AL-FAROOQ CORPORATION
ENGINEERS & PRODUCT DEVELOPMENT
9360 SUNSET DRIVE, SUITE 220
MIAMI, FLORIDA 33.173 (C.A.N. 3538)
TEL. (305) 264-8100 FAX. (305) 262-6978

124

Door/Entry Door

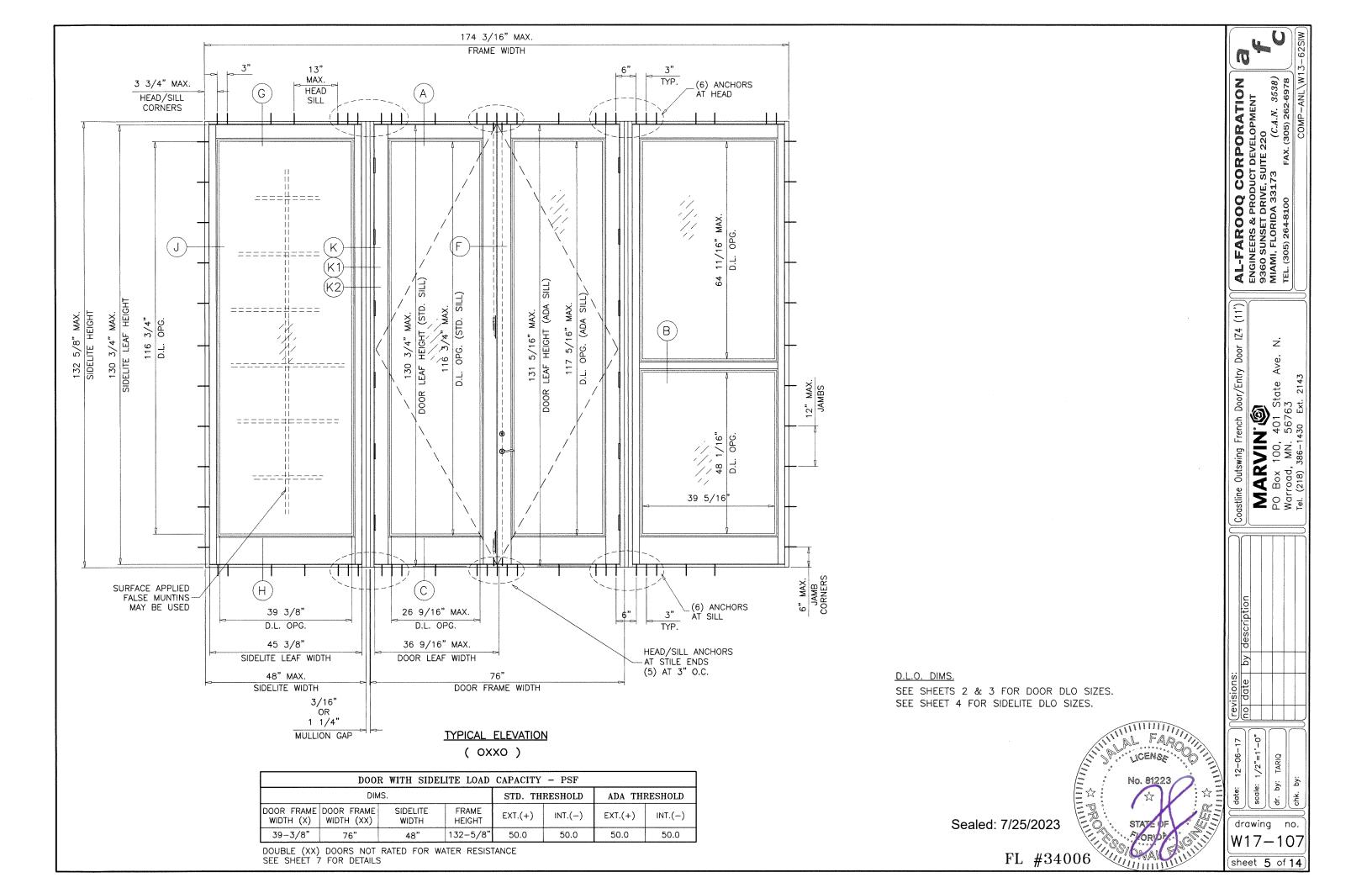
ż

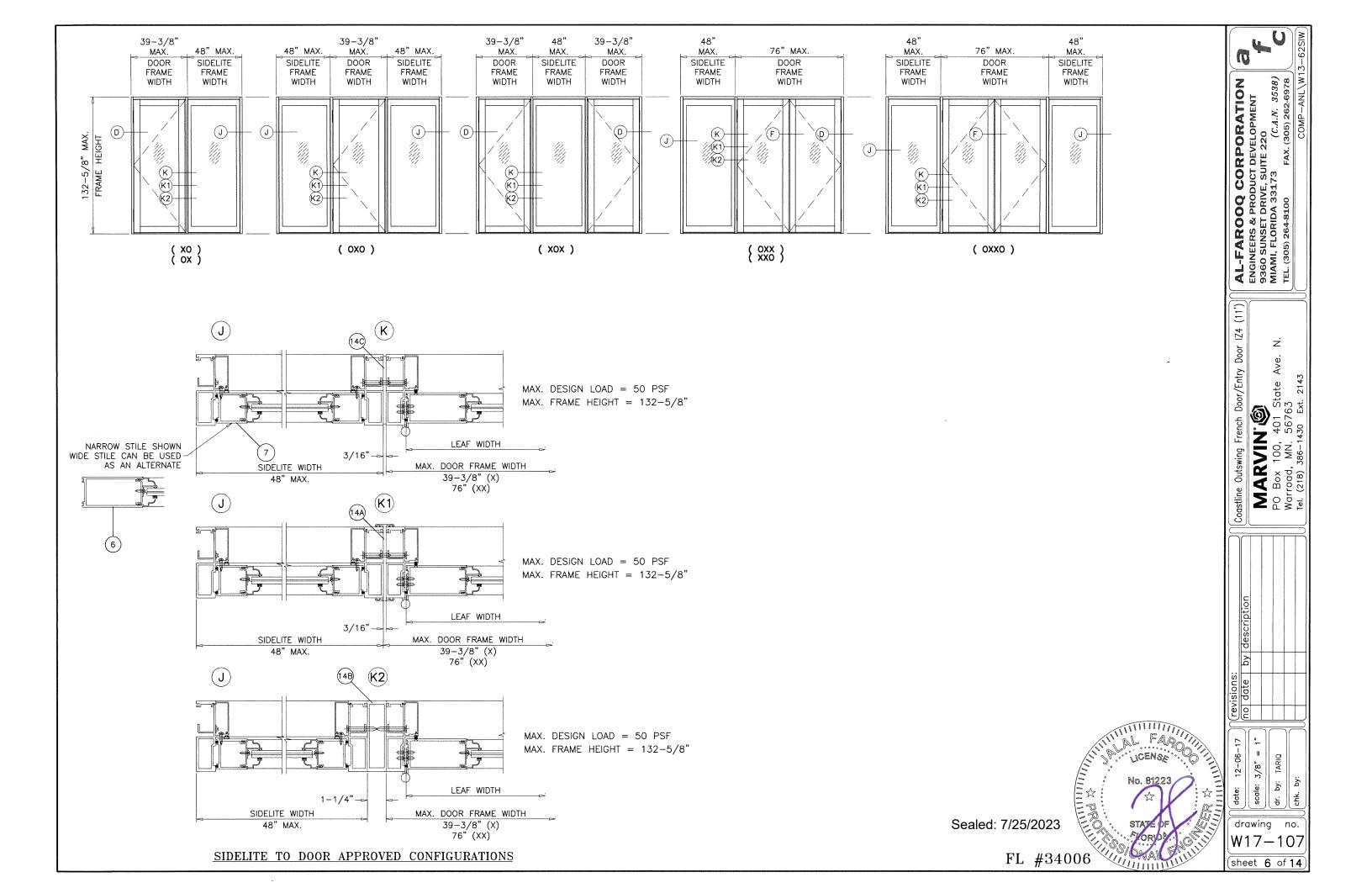
), 401 State Ave. 1. 56763 -1430 Ext. 2143

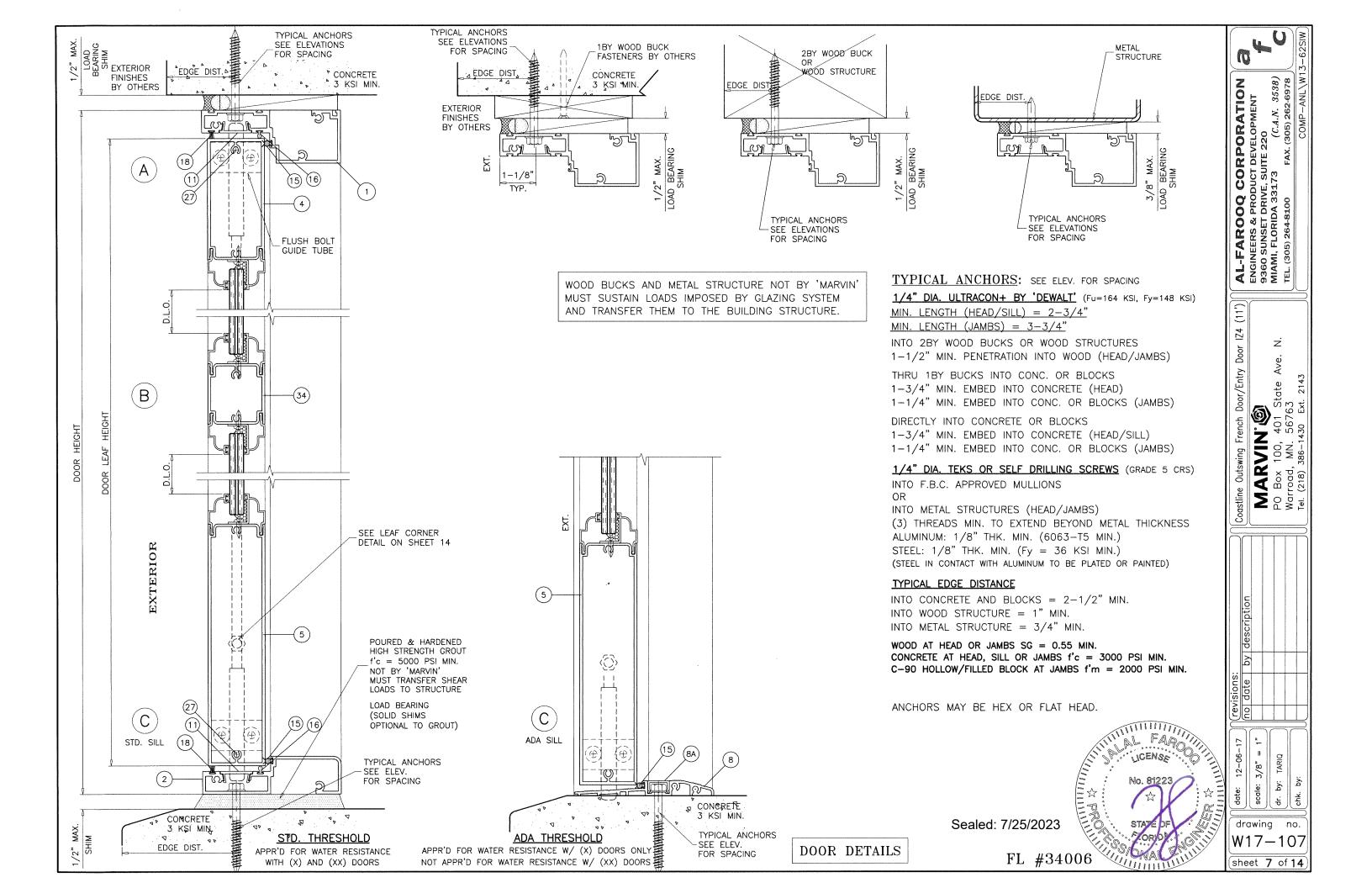
MARVIN®
PO Box 100, 401 St
Warroad, MN. 56763
Tel. (218) 386–1430 Ext.

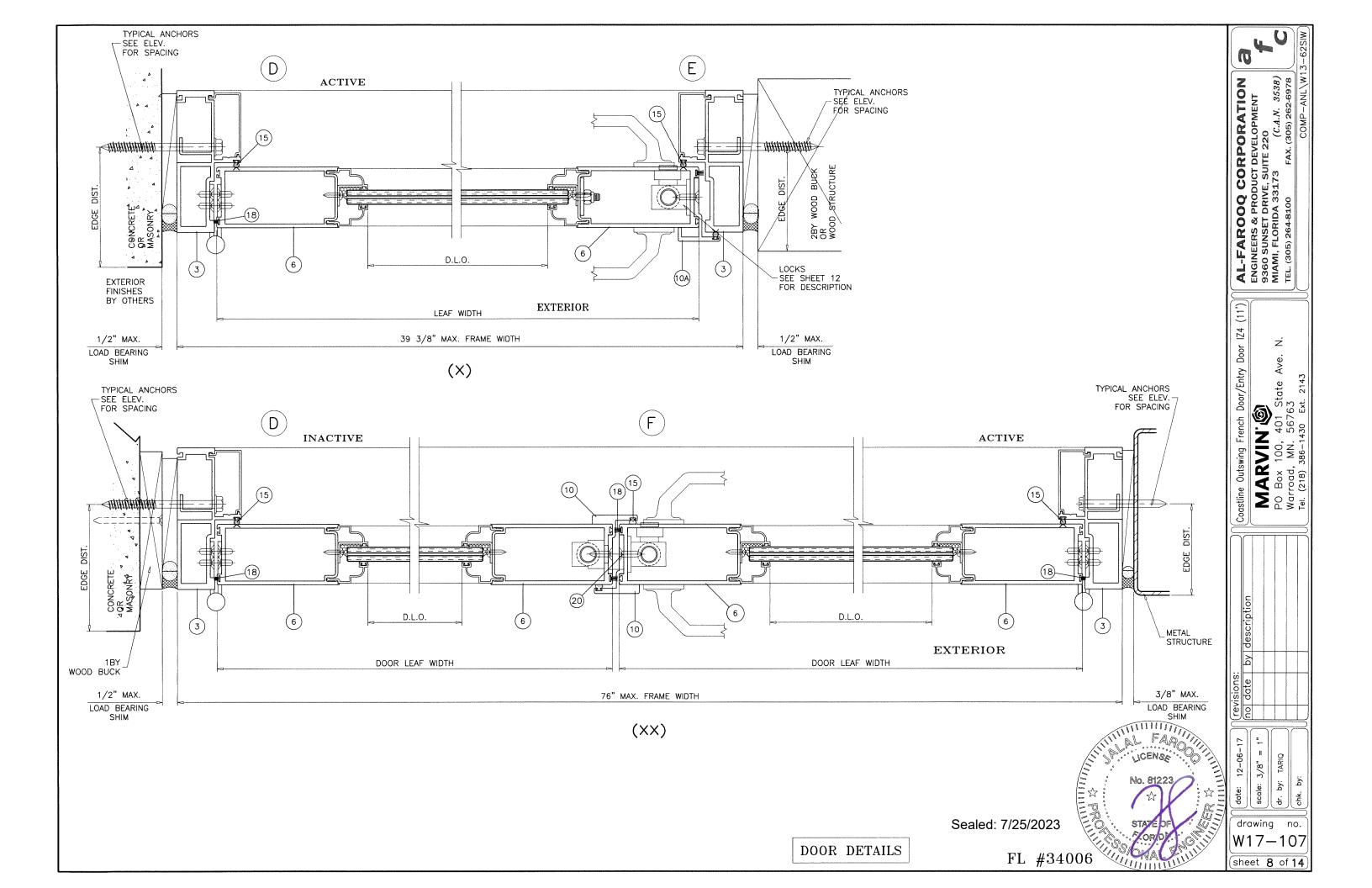
drawing no. W17 - 107

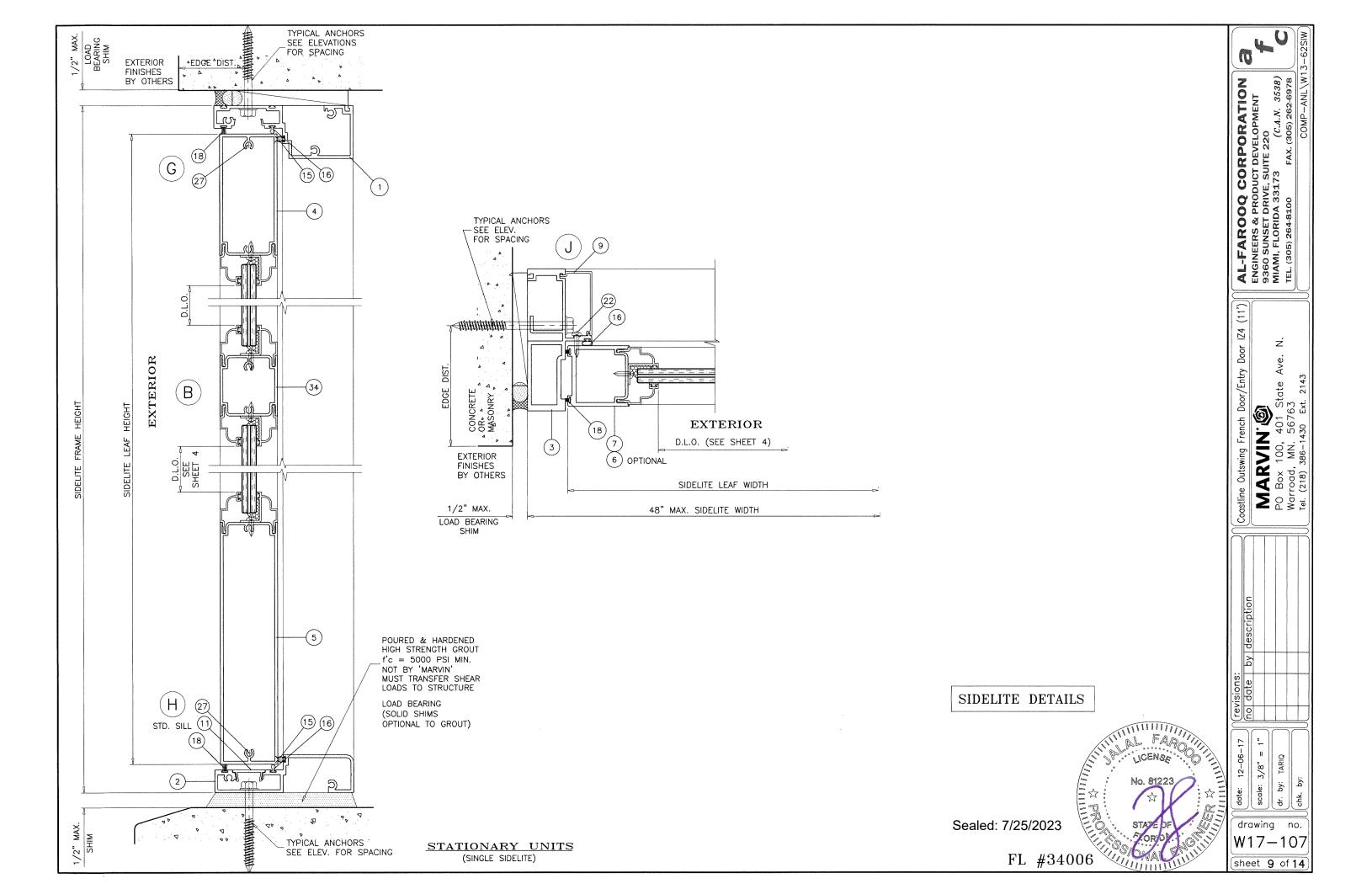
sheet 4 of 14

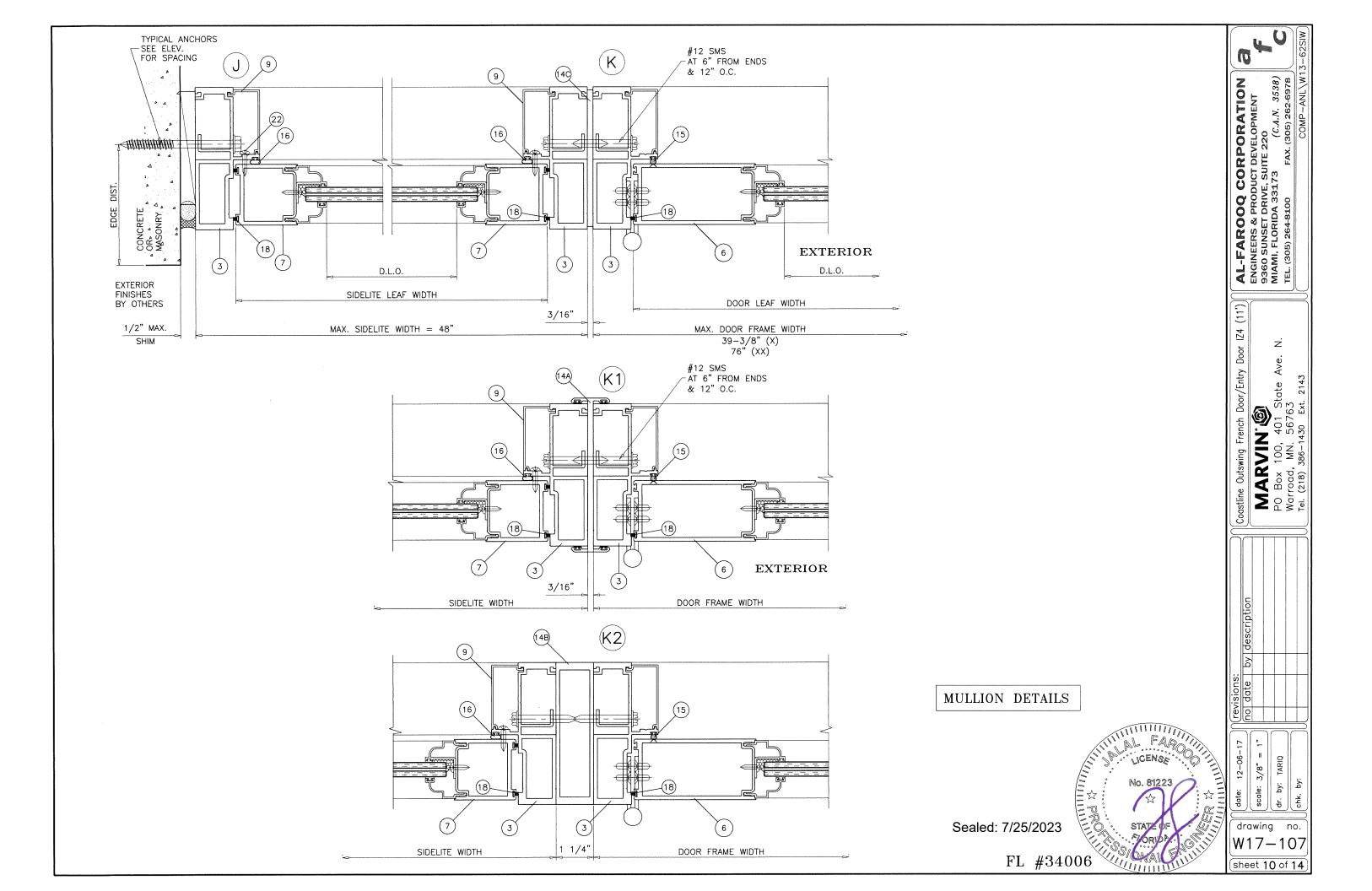


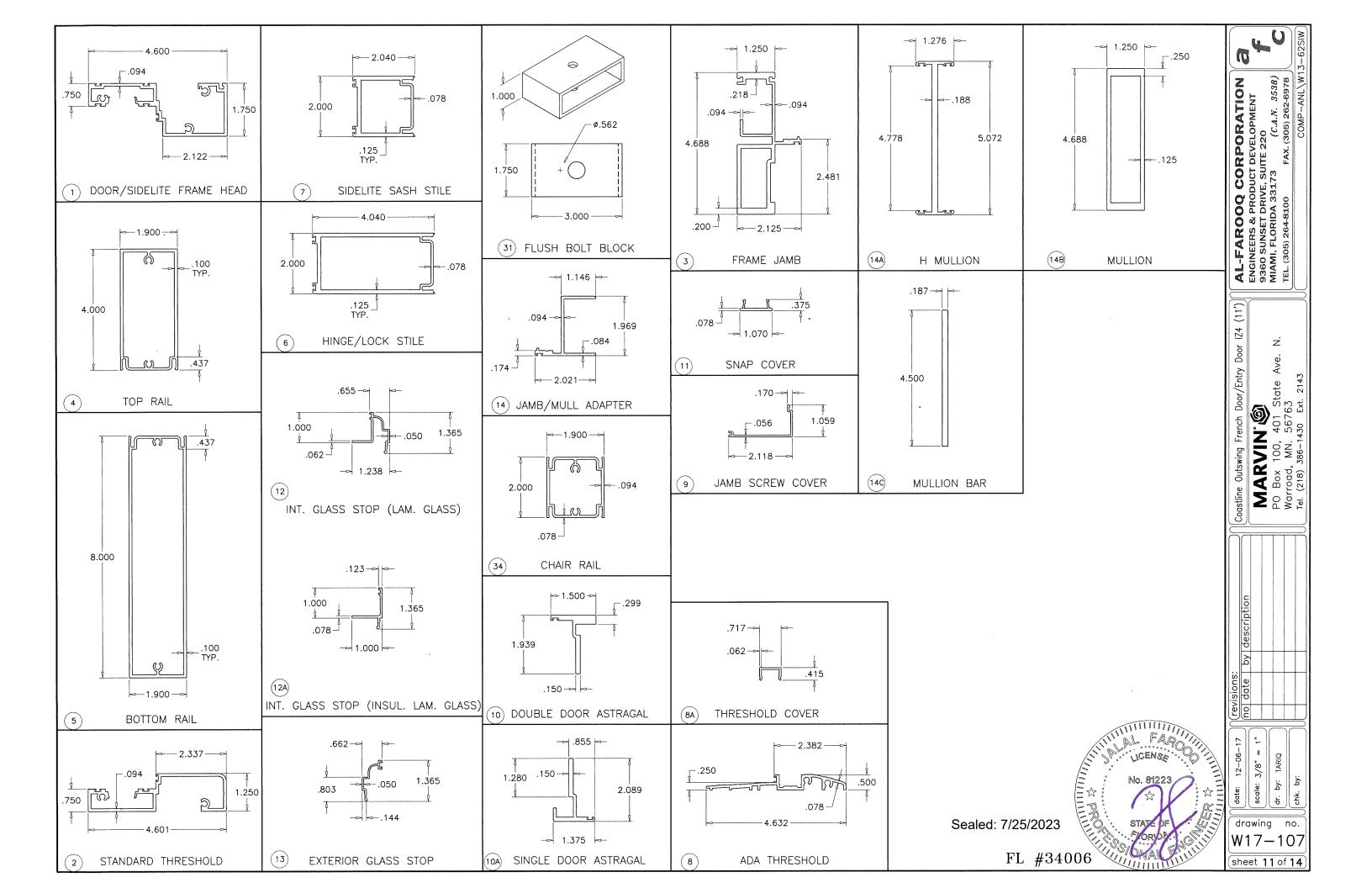












ITEM #	PART #	REQD.	DESCRIPTION	MATERIAL	MANF./SUPPLIER/REMARKS
1	SIW505	1	DOOR/SIDELITE FRAME HEAD	6063-T6	
2	SIW515	1	STANDARD THRESHOLD	6063-T6	_
3	SIW506	2/D00R	FRAME JAMB	6063-T6	-
4	SIW502	1/ LEAF	DOOR TOP RAIL	6063-T6	_
5	SIW536	1/ LEAF	DOOR BOTTOM RAIL	6063-T6	
6	SIW503	2/ LEAF	HINGE STILE/LOCK STILE	6063-T6	-
7	SIW507	2/ LEAF	SIDELITE SASH STILE	6063-T6	_
8	SIW546	1	ADA THRESHOLD	6063-T6	_
8A	SIW547	1	THRESHOLD COVER	6063-T6	_
9	SIW511	AS REQD.	JAMB SCREW COVER	6063-T6	
10	SIW509	AS REQD.	DOUBLE DOOR ASTRAGAL	6063-T6	_
10A	SIW535	AS REQD.	SINGLE DOOR ASTRAGAL	6063-T6	_
11	SIW510	AS REQD.	SCREW COVER	6063-T5	-
12	SIW512	AS REQD.	INTERIOR GLASS STOP (LAM. GLASS)	6063-T5	-
12A	SIW520	AS REQD.	INTERIOR GLASS STOP (INSUL. LAM. GLASS)	6063-T5	_
13	SIW513	AS REQD.	EXTERIOR GLASS STOP	6063-T6	
14	SIW504	AS REQD.	DOOR JAMB/MULL ADAPTER	6063-T6	_
14A	SIW543	AS REQD.	H MULLION	6063-T6	_
14B	SIW914	AS REQD.	MULLION TUBE	6063-T6	_
14C	_	AS REQD.	MULLION BAR	6063-T6	
15	9016E	-	BULB W'STRIPPING	VINYL	CENTRAL PLSTICS
16	U4513	-	Q-LON W'STRIPPING	VINYL	SCHLEGEL
17	5530	AS REQD.	INTERIOR GLAZING GASKET (DUROMETER 70±5)	TPE	ULTRAFAB
17A	5531	AS REQD.	EXTERIOR GLAZING GASKET (DUROMETER 70±5)	SANTOPRENE	CENTRAL PLASTICS
18	W23201NW0020	AS RQD.	FINSEAL PILE W'STRIPPING		ULTRAFAB
20	#8 X 1/2"		ASTRAGAL SCREWS PH SMS	_	AT 4" FROM ENDS & 8" O.C.
21	#8 X 1/2"	AS REQD.	GLASS STOP SCREWS SELF DRILLING	_	AT 8" FROM ENDS & 15" O.C. MAX
22	#12 X 1-1/4"	_	FIX. PANEL SCREWS PH SMS	_	AT 6" FROM ENDS & 17" O.C. MAX
24	SD44HD	4/LEAF	BUTT HINGES		STAINLESS STEEL
27	#12 X 2"	1/ CORNER	FRAME AND LEAF ASSEMBLY SCREWS	ST. STEEL	PH SMS
28	#12 X 1/2"	AS REQD.	HINGE ASSEMBLY SCREWS	ST. STEEL	FH MS TYPE F SS
31	SIW 521		FLUSH BOLT BLOCK	6063-T6	
32	#2	***	FLUSH BOLTS	_	SULLIVAN & ASSOC.
33	W5110-STATC6		SENTINEL MULTIPOINT LOCK	-	ASHLAND HARDWARE
34	SIW539		2" CHAIR RAIL	6063-T6	
35	_	2/ LITE	SETTING BLOCK	EPDM	DUROMETER 85±5 SHORE A

LOCK OPTIONS:

STD. LOCKS:

ACTIVE LEAF:

OPTION #1:

SENTINEL MULTIPOINT LOCK BY 'ASHLAND' WITH THROW BOLT AT 35-1/2" FROM BOTTOM FLUSH BOLTS CONNECTED TO LOCK
KEY OPERATED ON EXTERIOR AND THUMB TURN ON
INTERIOR AND ENGAGING FRAME AT HEAD AND SILL

3 POINT LOCK ASSEMBLY (M1805S) BY 'ADAMS RITE' WITH 4015 THROW BOLT AT 36" FROM BOTTOM FLUSH BOLTS CONNECTED TO LOCK
KEY OPERATED ON EXTERIOR AND THUMB TURN ON
INTERIOR AND ENGAGING FRAME AT HEAD AND SILL

INACTIVE LEAF

CONCEALED FLUSH BOLTS (FB-1202-914) BY 'SULLIVAN & ASSOC.'
MANUALLY OPERATED LEVERS MOUNTED ON EDGE OF LEAF STILE LOCATED AT 13-1/2" FROM BOTTOM AND 34" FROM TOP

HINGES:

4" X 4" ST. STEEL BUTT HINGES (DSB4NB OR S44HD) AT 13" FROM TOP AND BOTTOM ENDS AND 21-1/2" O.C. MAX. HINGE ATTACHED TO DOOR FRAME AND DOOR STILE USING (4) #12 X 1/2" FH MS 6 HINGES PER LEAF

SEALANTS:

ALL JOINTS AND FRAME CONNECTIONS SEALED WITH SMALL JOINT SEALER.

Sealed: 7/25/2023

FL #34006



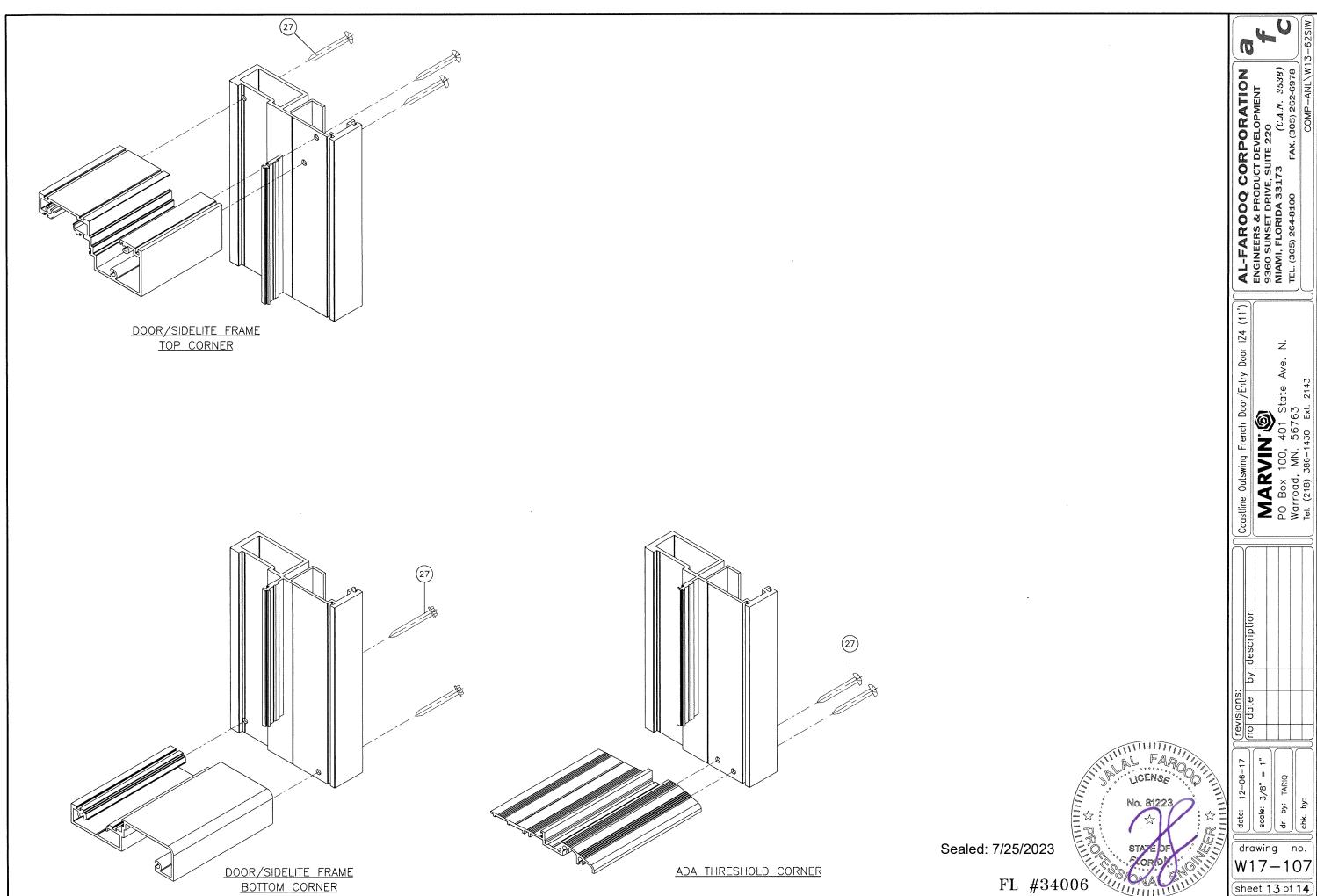
sheet **12** of **14**

AL-FAROOQ CORPORATIONENGINEERS & PRODUCT DEVELOPMENT
9360 SUNSET DRIVE, SUITE 220
MIAMI, FLORIDA 33173 (C.A.N. 3538)
TEL. (305) 264-8100 FAX. (305) 262-6978

ż

, 401 State . 56763 1430 Ext. 2143

Outswing



sheet **13** of **14**

