

Ultimate and Ultimate Wood Lift and Slide Door

Replacement Parts

Specifications and technical data are subject to change without notice.

Numbers listed in () parentheses are metric equivalents in millimeters rounded to the nearest whole number.

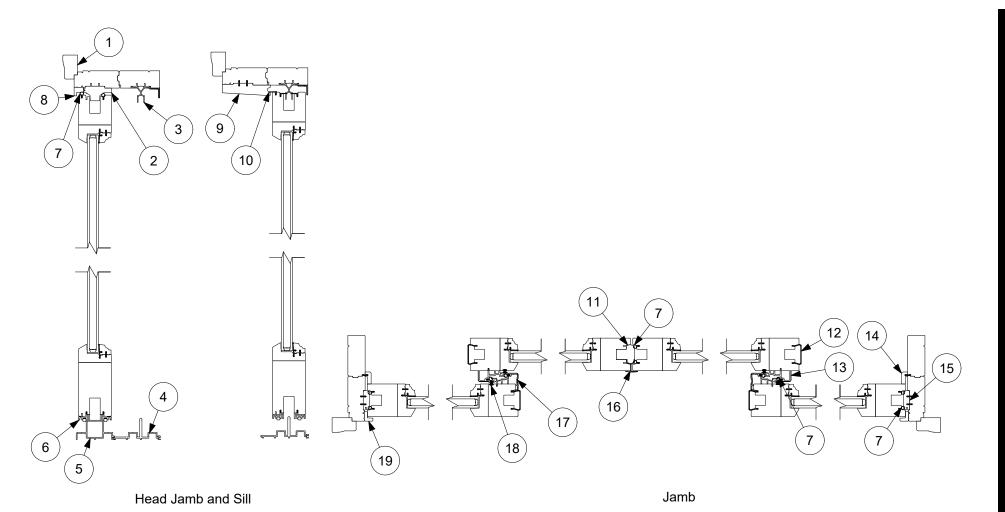
Suggested fasteners are not included and must be ordered separately.

Illustrations are not to scale.

Contents

Product History	
Part ID - Ultimate Wood - Stacked - Short Bottom Rail - OX-XO	
Part ID - Ultimate Wood - Pocket - PXX-XXP	
Part ID - Ultimate Wood - Pocket - Short Bottom Rail - XXXP	
Part ID - Ultimate Wood - Stacked - XXO	
Part ID - Ultimate - Short Bottom Rail - Stacked - OX-XO	
Part ID - Ultimate - Pocket - PXX-XXP	8
Part ID - Ultimate - Pocket - Short Bottom Rail - XXXP	
Part ID - Ultimate - Stacked - XXO	10
Part ID - Performance Sill Option	1 [^]
Installation Parts	12
Handles	13
Miscellaneous Parts	15
Miscellaneous Parts - Limited Availability - DISC LA	
Aluminum and Wood Wrap Parts	26
Vinyl Parts	29
Wood Parts	
Weather Strip	
Weather Strip - No Longer Available - DISC NA	33
Replacement Sills	34
Performance Sill Parts	35
Panel Replacement for Stacked Doors	4(
Panel Replacement for Pocket Doors	4′

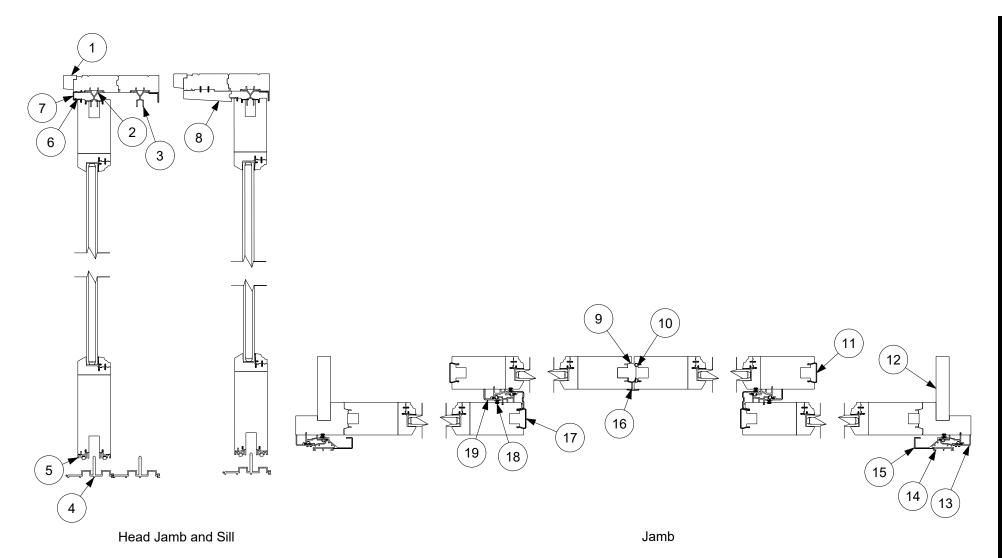
Produced	Unit Type	Features and Changes
2009	Ultimate and Ultimate Wood Lift and Slide Door	5/26/2009: Released the Ultimate and Ultimate Wood Lift and Slide door. Available in Stacked or Pocket configurations.
2011	Ultimate and Ultimate Wood Lift and Slide Door	2/11/2011: Updated illustrations to show the new modular frame. 4/25/2011: Added LoE-180 as a standard option and White painted interior finish for all products. 7/28/2011: Introduced the Performance Sill option
2012	Ultimate and Ultimate Wood Lift and Slide Door	4/3/2012: The base operating hardware changed from Siegenia hardware to HauTau hardware. 12/17/2012: Introduced Clear interior finish option on all products.
2013	Ultimate and Ultimate Wood Lift and Slide Door	04/29/2013 Introduced interior stain options. Stain colors are Wheat, Honey, Leather, Hazelnut, Cabernet and Espresso.
2014	Ultimate and Ultimate Wood Lift and Slide Door	01/20/2014: Interior and Exterior Interlocks redesigned. See Field Service Bulletin 146 for more information.
2019	Ultimate and Ultimate Wood Lift and Slide Door	04/29/2019: V1194 replaces V1138 (ECN 23234)



- 1. Brick Mould Casing, W1047
- 2. Stationary Head Jamb Panel Retainer, W10113
- 3. Header Guide, Interior Wood Wrap, C0050
- 4. Recessed Sill
- 5. Recessed Stationary Block, A1812
- 6. Panel Sweep, C0059
- 7. Weather Strip, V147

- 8. Stationary Head Jamb Filler, W10110
- 9. Part Stop, Exterior, W10090
- 10. Guide Rail Weather Strip, V1785
- 11. Inactive Panel Locking Base, W10444
- 12. Stile Edge Cover, Wood Wrap, C0026
- 13. Interior Interlock with Wood Wrap, C0111
- 14. Stationary Jamb Cover, W10088

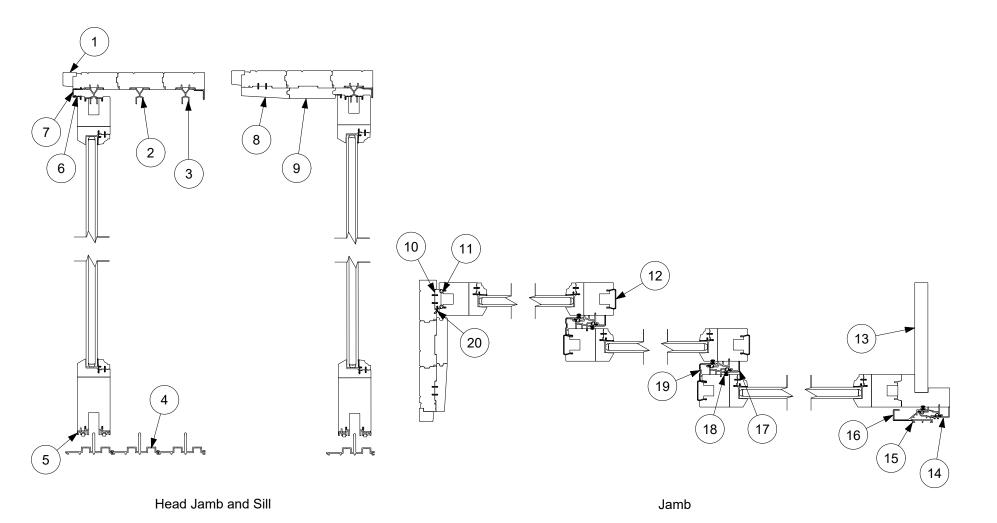
- 15. Jamb Keeper Guide, W10089
- 16. Astragal, Wood Wrap, C0060
- 17. Exterior Interlock with Wood Wrap, C0106
- 18. Pile Weather Strip
- 19. Stationary Jamb Cover, Exterior, W10114



- 1. Head Jamb Extension, Pocket, W10399
- 2. Header Guide, A1654
- 3. Header Guide, Interior Wood Wrap, C0050
- 4. Recessed Sill
- 5. Panel Sweep, C0059
- 6. Guide Rail Weather Strip, V1785
- 7. Pocket Panel Part Stop, C0057

- 8. Part Stop, Exterior, W10090
- 9. Inactive Panel Locking Base, W10444
- 10. Weather Strip, V147
- 11. Stile Edge Cover, Wood Wrap, C0026
- 12. Pocket Cover, 2 Deep, W10264
- 13. Interlock, Pocket Panel, A1658

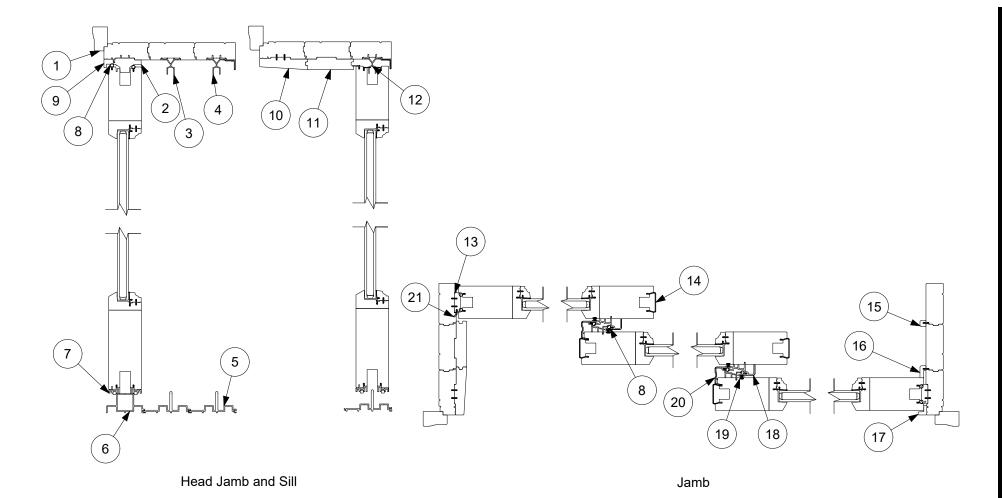
- 14. Pocket Interlock Base, A1792
- 15. Pocket Interlock, Wood Wrap, C0056
- 16. Astragal, Wood Wrap, C0060
- 17. Interlock Exterior, Wood Wrap, C0106
- 18. Pile Weather Strip
- 19. Interlock Interior, Wood Wrap, C0111



- 1. Head Jamb Extension, Pocket, W10399
- 2. Header Guide, A1654
- 3. Header Guide, Interior Wood Wrap, C0050
- 4. Recessed Sill
- 5. Panel Sweep, C0059
- 6. Guide Rail Weather Strip, V1785
- 7. Pocket Panel Part Stop, C0057

- 8. Part Stop, Exterior, W10090
- 9. Inactive Panel Locking Base, W10444
- 10. Jamb Keeper Guide, W10089
- 11. Weather Strip (Panel), V147
- 12. Stile Edge Cover, Wood Wrap, C0026
- 13. Pocket Cover, W10406 (3 Deep)
- 14. Interlock, Pocket Panel, A1658

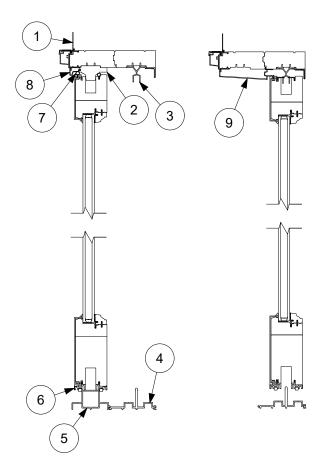
- 15. Pocket Interlock Base, A1792
- 16. Pocket Interlock, Wood Wrap, C0056
- 17. Interlock, Interior, Wood Wrap, C0111
- 18. Pile Weather Strip
- 19. Interlock Exterior, Wood Wrap, C0106
- 20. Weather Strip, V1194



- 1. Brick Mould Casing, W1047
- 2. Stationary Head Jamb Panel Retainer, W10113
- 3. Header Guide, A1654
- 4. Header Guide, Interior Wood Wrap, C0050
- 5. Recessed Sill
- 6. Recessed Stationary Block, A1821
- 7. Panel Sweep, C0059

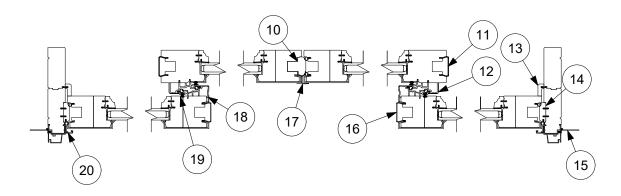
- 8. Weather Strip (Panel), V147
- 9. Stationary Head Jamb Filler, W10110
- 10. Part Stop, Exterior, W10090
- 11. Part Stop, Flat, W10111
- 12. Guide Rail Weather Strip, V1785
- 13. Jamb Keeper Guide, W10089
- 14. Stile Edge Cover, Wood Wrap, C0026

- 15. Stationary Jamb, Blank Cover, W10112
- 16. Stationary Jamb Cover, W10088
- 17. Stationary Jamb Cover Ext, W10114
- 18. Interlock Exterior, Wood Wrap, C0106
- 19. Pile Weather Strip
- 20. Interlock Interior, Wood Wrap, C0111
- 21. Weather Strip, V1194



Head Jamb and Sill

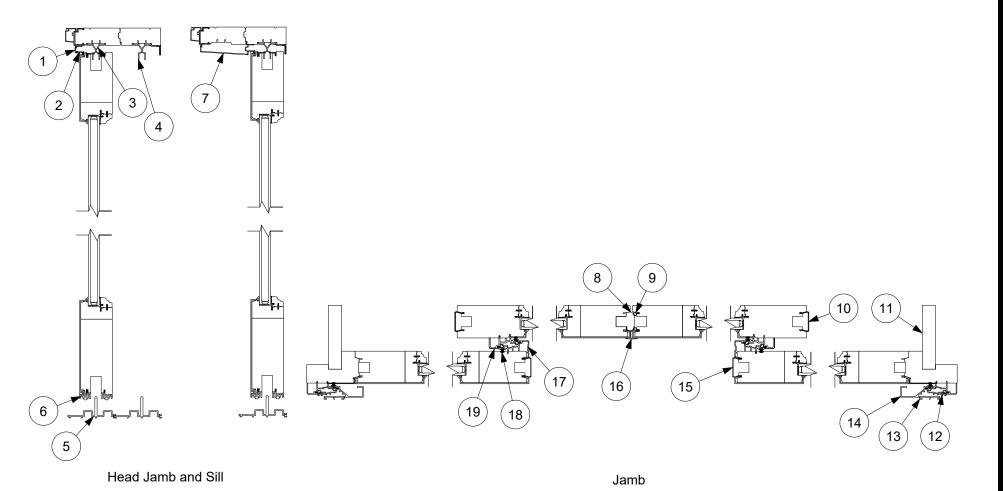
- 1. Head Jamb Nailing Fin, V119
- 2. Stationary Head Jamb Panel Retainer, W10113
- 3. Header Guide, Interior Wood Wrap, C0050
- 4. Recessed Sill
- 5. Recessed Stationary Block, A1821
- 6. Panel Sweep, C0059
- 7. Weather Strip (Panel), V147



Jamb

- 8. Stationary Head Jamb Filler, A1723
- 9. Part Stop Exterior A1724
- 10. Inactive Locking Base, W10444
- 11. Stile Edge Cover Wood Wrap, C0026
- 12. Interlock Interior Wood Wrap, C0111
- 13. Stationary Jamb Cover, W10088
- 14. Jamb Keeper Guide, W10089

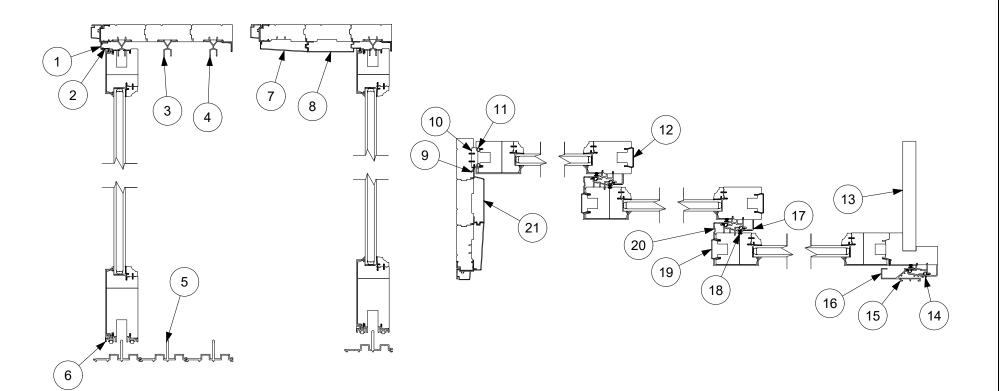
- 15. Jamb Nailing Fin, V104
- 16. Stile Edge Cover, A1641
- 17. Astragal, A1811
- 18. Interlock Exterior, A2602
- 19. Pile Weather Strip
- 20. Stationary Jamb Part Stop, A1722



- 1. Stationary Jamb Part Stop, A1722
- 2. Guide Rail Weather Strip, V1785
- 3. Header Guide, A1654
- 4. Header Guide, Interior Wood Wrap, C0050
- 5. Recessed Sill
- 6. Panel Sweep, C0059
- 7. Inactive Locking Base, W10444

- 8. Part Stop, Exterior, A1724
- 9. Weather Strip (Panel), V147
- 10. Stile Edge Cover, Wood Wrap, C0026
- 11. Pocket Cover, 2 Deep, W10264
- 12. Interlock Interior, Pocket Panel, A1658
- 13. Pocket Interlock Base, A1792

- 14. Pocket Interlock, A1793
- 15. Stile Edge Cover, A1641
- 16. Astragal, A1811
- 17. Interlock Exterior, A2602
- 18. Pile Weather Strip
- 19. Interlock Interior, Wood Wrap, C0111



- 1. Stationary Jamb Part Stop, A1722
- 2. Guide Rail Weather Strip, V1785
- 3. Header Guide, A1654
- 4. Header Guide, Interior Wood Wrap, C0050

Jead Jamb and Sill

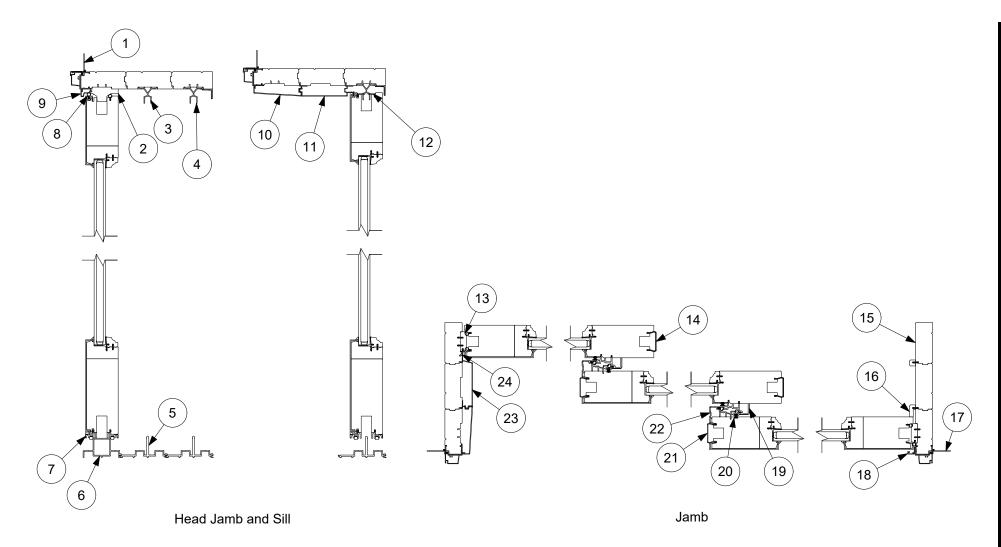
- 5. Recessed sill
- 6. Panel Sweep, C0059
- 7. Part Stop, Exterior, A1724

- 8. Part Stop, Flat, A1656
- 9. Weather Strip, V1194
- 10. Jamb Keeper Guide, W10089
- 11. Weather Strip (Panel), V147
- 12. Stile Edge Cover, Wood Wrap, C0026
- 13. Pocket Cover, 3 Deep, W10406
- 14. Interlock Interior, A1658

- 15. Pocket Interlock Base, A1792
- 16. Pocket Interlock, A1793
- 17. Interlock Interior, Wood Wrap, C0111
- 18. Pile Weather Strip

Jamb

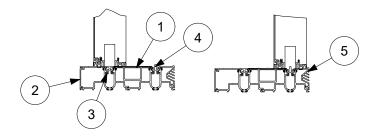
- 19. Stile Edge Cover, A1641
- 20. Interlock Exterior, A2602
- 21. Part Stop with Lead In, A3019



- 1. Head Jamb Nailing Fin, V119
- 2. Stationary Head Jamb Panel Retainer, W10113
- 3. Header Guide, A1654
- 4. Header Guide, Interior Wood Wrap, C0050
- 5. Recessed Sill
- 6. Recessed Stationary Block, A1821
- 7. Panel Sweep, C0059
- 8. Weather Strip (Panel), V147

- 9. Stationary Head Jamb Filler, A1723
- 10. Part Stop, Exterior, A1724
- 11. Part Stop, Flat, A1656
- 12. Guide Rail Weather Strip, V1785
- 13. Jamb Keeper Guide, W10089
- 14. Stile Edge Cover, Wood Wrap, C0026
- 15. Stationary Jamb, Blank Cover, W10112
- 16. Stationary Jamb Cover, W10088

- 17. Jamb Nailing Fin, V104
- 18. Stationary Jamb Part Stop, A1722
- 19. Interlock Interior, Wood Wrap, C0111
- 20. Pile Weather Strip
- 21. Stile Edge Cover, A1641
- 22. Interlock Exterior, A2602
- 23. Part Stop with Lead In, A3019
- 24. Weather Strip, V1194

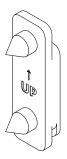


Performance Sill Option

- 1. Sill Cover, Middle, with Gasket, A1937
- 2. Sill Cover, Pocket, with Gasket, A1938
- 3. Thermal Break Filler, V2084
- 4. Thermal Break Roller Track, V2083
- 5. Sill Cover, Interior, with Fins and Gasket, A2169

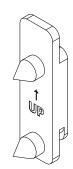
Key Fixed Handle Lock Bolt Jig





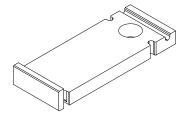
Flush Handle Lock Bolt Jig

PN 02102387



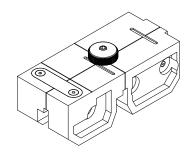
Stationary Block Level Fixture

PN 11860027



Sill Leveling Fixture Assembly

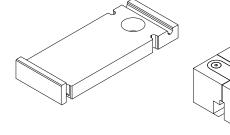
PN 10500839



Sill Installation Kit

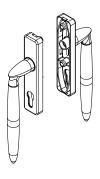
Includes:

- 1 Stationary Block Level Fixture
- 1 Sill Leveling Fixture
- 1 T-handle Allen wrench 5/32"
- 1 T-handle Allen wrench 1/4"
- 1 Case, Pelican 1150



Keyed Fixed Handle

Color	PN
Oil Rubbed Bronze PVD	02102250
Satin Nickel PVD	02102251
Brass PVD	02102252



Interior Finger Pull Kit

Includes:

2 - #8-18 x 1" AB full thread screws Stainless Steel (11800645), Brass (11800651) or Dark Bronze (11800652)

Color	PN
Oil Rubbed Bronze PVD	11102143
Satin Nickel PVD	11102144
Brass PVD	11102145



Exterior Finger Pull Kit

Includes:

2 - #8-18 x 1" AB full thread screws Stainless Steel (11800645), Brass (11800651) or Dark Bronze (11800652)

Color	PN
Oil Rubbed Bronze PVD	11102146
Satin Nickel PVD	11102147
Brass PVD	11102148



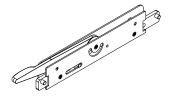
Lever Case, Flush Mount Handle Kit

From exterior: if panels operate to the left to open, then a LH part is needed. If panels operate to the right, then a RH part is needed.

Includes:

2 - #8-18 x 1" AB full thread screws (11800645)

Color	Handing	PN
Bronze PVD	LH	11102125
	RH	11102126
Satin Nickel PVD	LH	11102127
	RH	11102128
Brass PVD	LH	11102129
	RH	11102130



Finger Well, Flush Mount Handle Kit

Includes:

2 - #8-18 x 1" AB full thread screws Stainless Steel (11800645), Brass (11800651) or Dark Bronze (11800652)

Color	Handing	PN
Bronze PVD	LH Top/RH Btm	11102131
	LH Btm/RH Top	11102132
Satin Nickel PVD	LH Top/RH Btm	11102133
	LH Btm/RH Top	11102134
Brass PVD	LH Top/RH Btm	11102136
DIASS PVD	LH Btm/RH Top	11102135







LH Btm RH Top

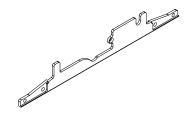
Filler Plate, Flush Mount Handle Kit

From exterior: if panels operate to the left to open, then a LH part is needed. If panels operate to the right, then a RH part is needed.

Includes:

2 - #8-15 x 1 1/2" Type A/TF 2/3 thread screw (11881120)

Color	Handing	PN
Bronze PVD	LH	11102137
	RH	11102138
Satin Nickel PVD	LH	11102139
	RH	11102140
Brass PVD	LH	11102141
	RH	11102142



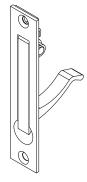
Edge Pull

Bi-Parting Inactive Panel

Includes:

2 - #8-18 x 1" Type AB full thread screws (11800625)

Color	PN
Satin Chrome	02102384

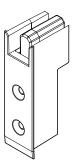


Header Guide

Includes:

2 - #8-15 x 2 1/2" Type A/TF 2/3 thread screws Stainless Steel (11800648), or Dark Bronze (11800124)

Color	PN
Gray	02102128
Bronze	02102123

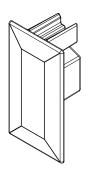


Header Guide End Cap Cover

Includes:

2 - #8-15 x 2 1/2" Type A/TF 2/3 thread screws Stainless Steel (11800648), or Dark Bronze (11800124)

Color	PN
Bronze	02102119

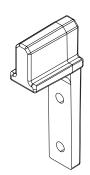


Header Guide Insert, Pocket Doors

Includes:

2 - #8-15 x 2 1/2" Type A/TF 2/3 thread screws Stainless Steel (11800648), or Dark Bronze (11800124)





Splice Bracket, Head Jamb

Includes:

2 - #8-18 x 1 1/4" Phillips flat head screws (11808114)

PN	0
02102126	
	' 0 0
	0 0
	600

Standard Corner/Straight Bogie

Usage Dates: 10/22/2018 to present

Includes:

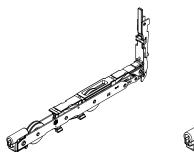
4 (for Std) or 2 (for Straight) - $#10-12 \times 2$ " Phillips flat head screws

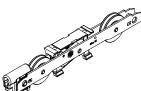
(02056012)

2 - M8 x 16 screw

1 - M5 x 13 screw

PN	
02102425	





Standard Gear

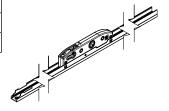
Usage Dates: 4/3/2012 to present

NOTE: For use with Keyed Fixed Handle

Includes:

8 - #10-12 x 2" Phillips FH screws Stainless Steel (02056012) or Bronze (02100426)

Color	PN
Silver	02102424
Bronze	02102412



Standard Corner/Reverse Bogie

Usage Dates: 10/22/2018 to present

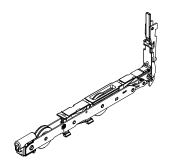
Includes:

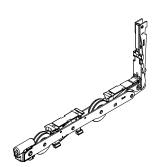
4 - #10-12 x 2" Phillips flat head screws - 02056012

2 - M8 x 16 screw

2 - M5 x 13 screw

PN	
02102424	





Lever Side Cover Rail/Drive Rail

Usage Dates: 4/3/2012 to present

Includes:

8 - #10-12 x 2" Phillips FH screws, Stainless Steel (02056012)



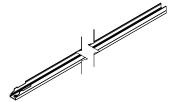
Locking Side Cover Rail/Drive Rail

Usage Dates: 4/3/2012 to present

Includes:

8 - #10-12 x 2" Phillips FH screws Stainless Steel (02056012) or Dark Bronze (02100426)

Color	PN
Silver	02102409
Bronze	02102410




Locking Side Cover Rail/Drive Rail Extension

Usage Dates: 4/3/2012 to present

Includes:

2 to 3 - #10-12 x 2" Phillips FH screws Stainless Steel (02056012) or Dark Bronze (02100426)

Flush Handle		
Color	PN	
Silver	02102420	
Bronze	02102421	





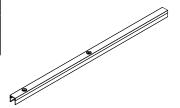
Cover Rail Extension

Usage Dates: 4/3/2012 to present

Includes:

1 to 2 - #10-12 x 2" Phillips FH screws Stainless Steel (02056012) or Bronze (02100426)

Color	PN
Silver	02102413
Black	02102414



Locking Bolt

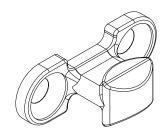
Usage Dates: 4/3/2012 to present

NOTE: For use with Keyed Fixed Handle

Includes:

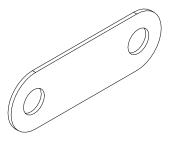
2 - #10 x 3" FH screws (11801017)

PN	
	02102417



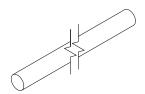
Locking Bolt Shim

	PN	
ſ	02102127	



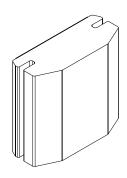
Connecting Rod

Length	PN
Sold by LF (Specify length)	02102249



Foam Seal

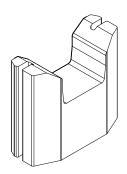
PN 10500086



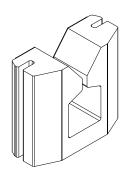
Foam Seal, Head Jamb, Stationary

Stacked Door

PN 10500088



Foam Seal, Head Jamb, Guide Track



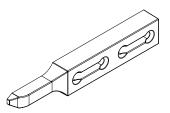
Stationary Retainer, Flushed Bolt

Stationary Door

Includes:

2 - #8-15 x 2 1/2" Type A/TF 2/3 thread screws (11808212)

PN
02102115



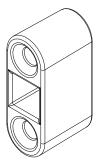
Shoot Bolt Receiver

Stacked Door, Stationary Head Jamb

Includes:

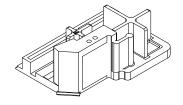
2 - #7-16 x 2" Type A/TF 2/3 thread screws (11800720)

Color	PN
Bronze	02102121



Interlock Bottom Seal

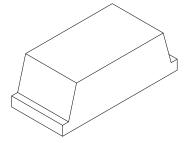
LH PN	RH PN
10500835	10500834



RH Shown

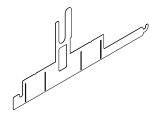
Stile End Cover Foam Gasket

PN	
10500056	



Recessed Sill Splice Gasket

PN	
10500055	

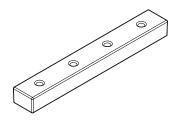


Sill Splice Key

Includes:

4 - #8-32 x 1/2" FH Self Tapping screws (02100325)

PN 02102114

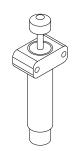


Velocity Controller with Mounting Block

Includes:

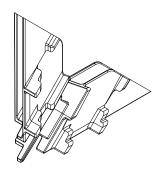
8 - #8-15 x 2 1/2" Type A/TF, 2/3 thread screw (11808212)

PN 02102276



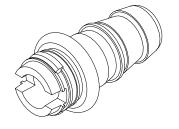
Corner Key, Head Jamb

PN 02102282



Drainage Connector

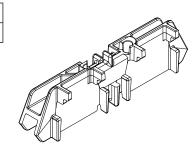
PN 02102277



Frame Splice Key

Includes:

2 - #8-18 x 1" AB full thread screws (11800645)

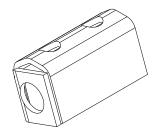


Bumper Retainer

Includes:

2 - #7-16 x 2" Type A/TF, 2/3 thread screw (11800720)

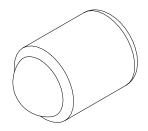
PN 02102125



.438 Rubber Bumper

Pocket Door For use with Bumper Retainer

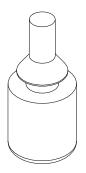
PN 02101074



.500 Rubber Bumper

Stacked Door

PN 02101076



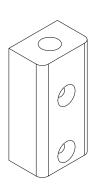
Panel Wood Bumper Retainer

Stacked Door

Includes:

2 - #8-18 x 1 1/2" Type A/TF 2/3 thread screws (11881120)

PN 71275100

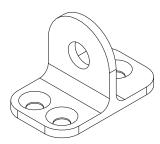


Panel Bumper Retainer

Includes:

3 - #8-18 x 1 1/2" screws (02058013)

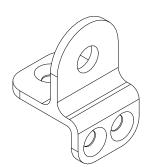
PN 02102116



Panel Bumper Retainer, Short Bottom Rail

Includes:

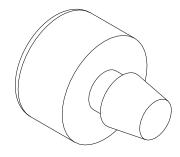
2 - #8-15 x 2 1/2" Type A/TF, 2/3 thread screws (11800124) 1 - #8-15 x 7/8" PH flat, AB screw (02100425)



.625 Rubber Bumper

For use with Panel Bumper Retainer

PN 02101075



Pocket Interlock Seal Backer

Pocket Door

PN 10500085



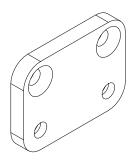
Stationary Bracket

Stacked Door

Includes:

4 - #8-18 x 1 1/2" Type A/TF 2/3 thread screws (11881120)

PN 02102124



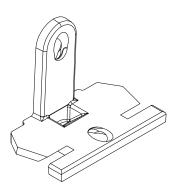
XX Panel Placement Guide

Panel

Includes:

 $2 - #8-18 \times 1$ " Type AB full thread screws (11800652)

PN 02102278



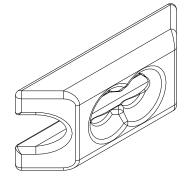
XX Panel Placement Bracket

Sill

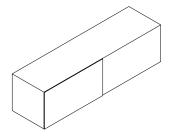
Includes:

 $2 - #8-32 \times 1/2$ " flat head self tapping screws (02100325)

PN 02102279



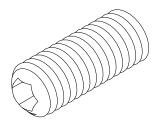
XX Meeting Stile Foam



Jamb Shim Screw

5/16" x 1.25

PN 02102120



UNC Set Screw

5/16' x 18 x .375

Used to install Pocket Interlock

PN 02100329



UNC Set Screw

5/16' x 18 x .625

Used to install Pocket Interlock

PN 02100330



UNC Set Screw

5/16' x 18 x .75

Leveling screw for recessed sills

PN 02100326

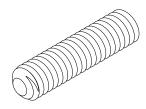


UNC Set Screw

5/16' x 18 x 1.25

Leveling screw for recessed sills

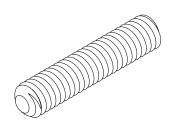
PN 02100327



UNC Set Screw

5/16' x 18 x 1.5

Leveling screw for recessed sills



Standard Gear

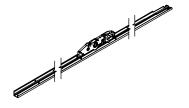
Usage Dates: Prior to 4/3/2012

NOTE: For use with Keyed Fixed Handle

Includes:

8 - #10-12 x 2" Screws Stainless Steel (02056012) or Bronze (02100426)

Color	PN
Silver	02102247
Bronze	02102248



Lever Side Cover Rail/Drive Rail

Usage Dates: Prior to 4/3/2012

Includes:

8 - #10-12 x 2" Phillips FH screws, Stainless Steel (02056012) or Bronze (02100426)

PN	
02102236	



Cover Rail Extension

Usage Dates: Prior to 4/3/2012

Includes:

1 or 2 - #10-12 x 2" Phillips FH screws, Stainless Steel (02056012) and Dark Bronze (02100426)

Color	PN
Silver	02102500
Bronze	02102501



Locking Side Cover Rail/Drive Rail

Usage Dates: Prior to 4/3/2012

Includes:

8 - $\#10-12 \times 2$ " Phillips FH screws, Stainless Steel (02056012) and Dark Bronze (02100426)

Color	PN
Silver	02102237
Bronze	02102238



Locking Side Cover Rail/Drive Rail Extension

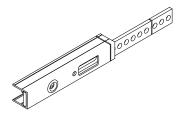
Usage Dates: Prior to 4/3/2012

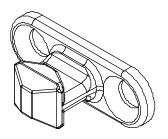
Includes:

8 - $\#10-12 \times 2$ " Phillips FH screws, Stainless Steel (02056012)

Flush Handle	
Color	PN
Silver	02102256
Bronze	02102257

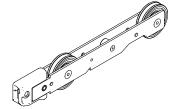
Fixed Keyed Handle		
Color PN		
Silver	02102201	
Bronze	02102202	





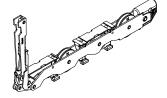
Locking Bolt
Pre 4/3/2012
No longer available





Standard Corner/Straight Bogie Pre 10/22/2018 No longer available

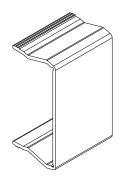




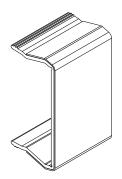
Standard Corner/Reverse Bogie
Pre 10/22/2018
No longer available

- 1. Original order number/line number (if available)
- 2. Profile
- 3. Total rough opening
- 4. Handing
- 5. Color/Finish (where applicable)

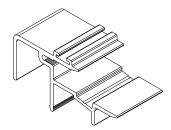
- 6. Species (where applicable)
- 7. * Specify Interior or Exterior
- 8. ** Specify Keyed Fixed Handle or Flush Handle



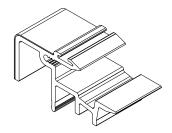
A1641, Stile Edge Cover



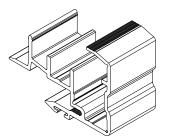
*C0026, Stile Edge Cover, Wood Wrap



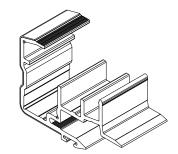
A1658, Interior Interlock
For all Pocket Panels



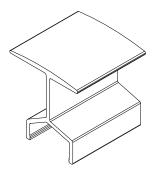
C0111, Interior Interlock Vinyl, Wood Wrap



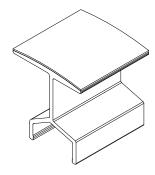
A2602, Exterior Interlock



C0106, Exterior Interlock, Wood Wrap (Ultimate Wood)



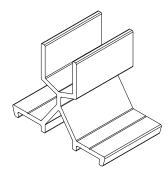
**A1811, Astragal



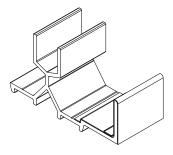
**C0060, Astragal, Wood Wrap (Ultimate Wood)

- 1. Original order number/line number (if available)
- 2. Profile
- 3. Total rough opening
- 4. Handing
- 5. Color/Finish (where applicable)

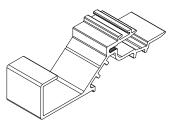
- 6. Species (where applicable)
- 7. * Specify Interior or Exterior
- 8. ** Specify Keyed Fixed Handle or Flush Handle



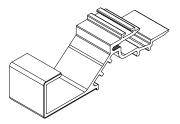
A1654, Header Guide



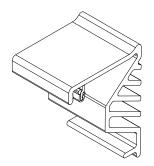
C0050, Header Guide, Interior, Wood Wrap



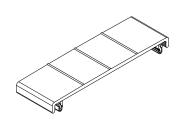
A1793, Pocket Interlock



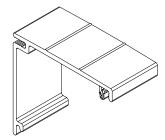
C0056, Pocket Interlock Wood Wrap (Ultimate Wood)



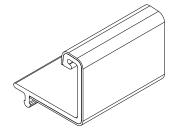
A2169, Sill Cover, Interior, with Fins and Gasket



A1937, Sill Cover, Middle, with Gasket



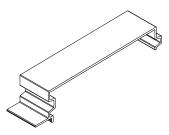
A1938, Sill Cover, Pocket, with Gasket



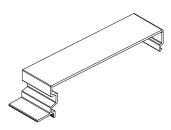
C0057, Pocket Panel Part Stop, Wood Wrap (Ultimate Wood)

- 1. Original order number/line number (if available)
- 2. Profile
- 3. Total rough opening
- 4. Handing
- 5. Color/Finish (where applicable)

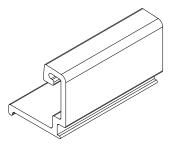
- 6. Species (where applicable)
- 7. * Specify Interior or Exterior
- 8. ** Specify Keyed Fixed Handle or Flush Handle



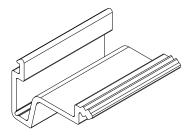
A1656, Part Stop Flat (Ultimate)



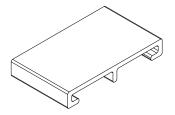
A1724, Part Stop, Exterior (Ultimate)



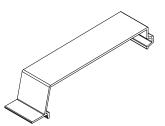
A1722, Stationary Jamb Part Stop (Ultimate)



A1723, Stationary Head Jamb Filler (Ultimate)



A1792, Pocket Interlock Base (Bronze only)



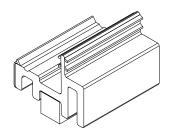
A3019, Part Stop with Lead In (Ultimate)

Panel Sweep

C0059

NOTE: Need original order number or field calcs information.

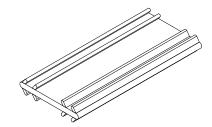
Color	Length	PN
Black	150"	11188699
Gray	(3810)	11188599



Connecting Barb

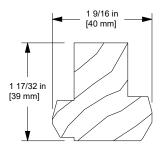
V803

Length	PN
Specify length	15812999

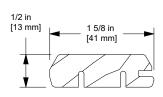


- 1. Original order number/line number (if available)
- 2. Profile
- 3. Total rough opening

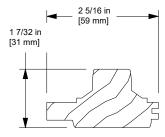
- 4. Handing
- 5. Color/Finish (where applicable)
- 6. Species (where applicable)



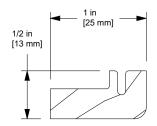
W10444
Inactive Locking Base



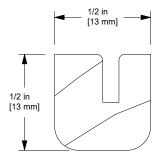
W10089 Jamb Keeper Guide



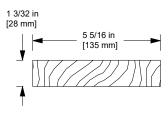
W10113, Stationary Head Jamb Panel Retainer (Stacked)



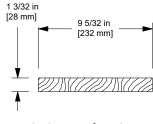
W10088 Stationary Jamb Cover (Stacked)



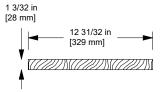
W10112, Stationary Jamb Blank Cover (Stacked)



W10264, Pocket Cover 2 Deep



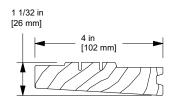
W10406, Pocket Cover 3 Deep



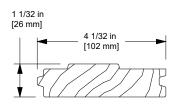
W10407, Pocket Cover 4 Deep

- 1. Original order number/line number (if available)
- 2. Profile
- 3. Total rough opening

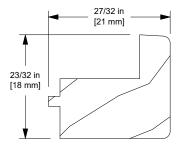
- 4. Handing
- 5. Color/Finish (where applicable)
- 6. Species (where applicable)



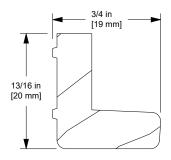
W10090, Part Stop Exterior (Ultimate Wood)



W10111, Part Stop Flat (Ultimate Wood)



W10110, Stationary Head Jamb Filler (Stacked - Ultimate Wood)



W10114, Stationary Jamb Cover, Exterior (Stacked - Ultimate Wood)

1 1/8 in [28 mm] W10399, Head Jamb

Extension

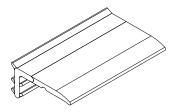
1 7/32 in [31 mm]

(Stacked - Ultimate Wood)

Guide Rail Weather Strip

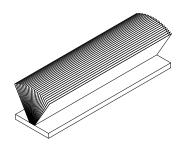
V1785

Color	Length	PN
Black	150" (3810)	02102237



Pile Weather Strip

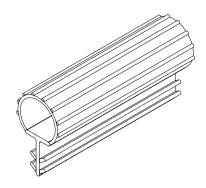
Length	PN
Specify LF	11107533



Weather Strip

V147

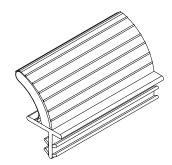
Color	Length	PN
Beige	150" (3810)	15351699
Black		17002299

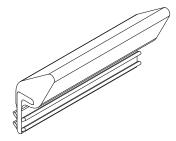


Weather Strip, Foam Leaf

V1194

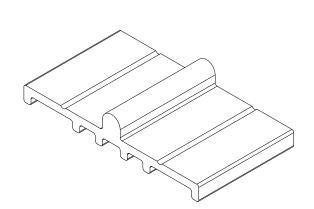
Color	Length	PN
Beige	Specify LF	17003595
Black		17003596



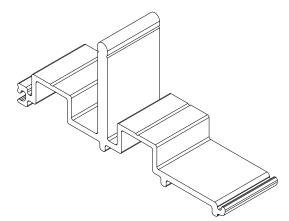


V1138 No longer available. Replace with V1194

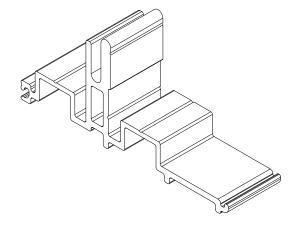
- 1. Original order number/line number (if available)
- 2. Profile
- 3. Total rough opening: width or length of sill
- 4. Handing
- 5. Color/Finish
- 6. Foot Bolt (where applicable)



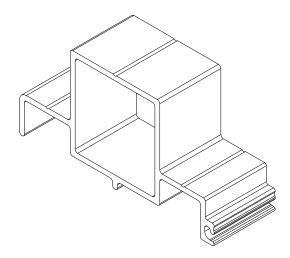
A1765, Flush Sill



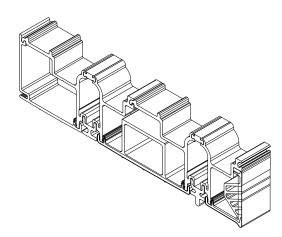
A1766, Recessed Sill



A1767, Recessed Sill with Drainage



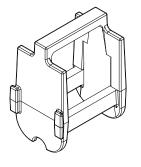
A1821, Recessed Stationary Block



2 Deep Performance Sill - 1 Track


Stile End Cap, Injectable

Color	PN
Black	11872784



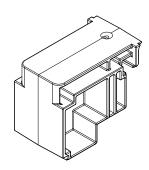
End Cap, Stacked

Color	PN
Black	11872783



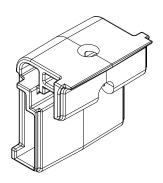
End Cap, Pocket

Color	PN
Black	11872782



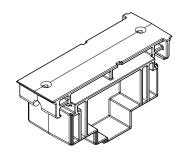
End Cap, Interior

Color	PN
Black	11872781



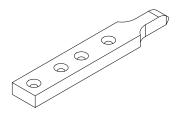
End Cap, Middle

Color	PN
Black	11872780



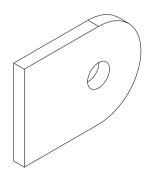
Milled Stationary Retainer

Color	PN
Stainless Steel	02102190



Shoot Bolt Retainer Backer

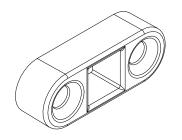
Color	PN
Stainless Steel	02102397



Shoot Bolt Receiver

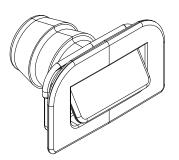
Height 3/8"

Color	PN
Stainless Steel	10501370



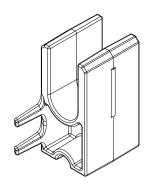
Drainage Outlet

Color	PN
Dark Brown	10500832
Light Gray	10500833



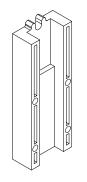
Middle Panel Sill Retainer

Color	PN
Zinc Plated Black	11860078



Sill Panel Retainer

Color	PN
Zinc Plated Black	11860079



Drainage Outlet Foam Gasket

Adhesive backed

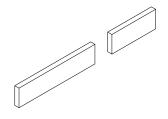
Color	PN
Black	10500475



Sill Cover Splice Gasket

Adhesive backed

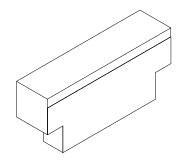
Color	PN
Black	10500473



Head Jamb Part Stop End Gasket

Adhesive backed

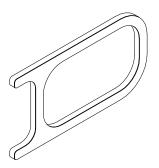
Color	PN
Black	10500472



Performance Sill Splice Gasket

Adhesive backed

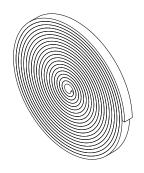
Color	PN
Black	10500470



Sill Pan Gasket

25' roll - adhesive backed

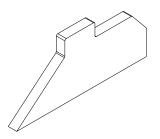
Color	PN
Gray/Black	10501579



Pocket Interlock Lower Gasket

Adhesive backed

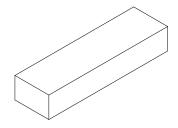
Color	PN
Black	10500476



Reticulated Foam

5/8" x 3 1/2"

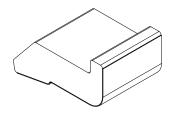
PN	
10501578	



Pocket Interlock Bottom Seal

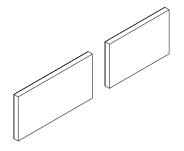
Adhesive backed

Color	PN
Gray	10500477



Bottom of Jamb Gasket

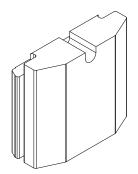
Color	PN
Black	10500059



Foam Seal, Performance Sill

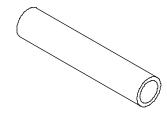
Adhesive backed

Color	PN
Black	10500078



3/8" ID Flexible Tubing

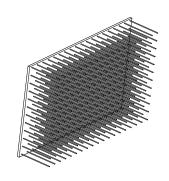
Length	PN
Specify LF	10501101



Pocket Interlock Dust Block

Adhesive backed

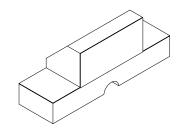
Color	PN
Gray	15600004



Sill Panel Retainer Foam Seal

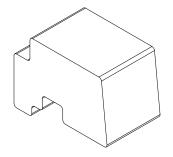
Adhesive backed

Color	PN
Black	10500474



Frame Cladding Foam Backer

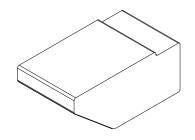
Color	PN
Gray	10500077



Pocket Interlock Top Seal

Adhesive backed

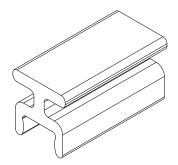
Color	PN
Gray	10500479



Thermal Break Filler

V2084

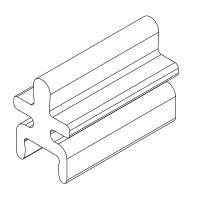
Color	Length	PN
Black	150"	15901499
Gray	(3810)	15901399



Thermal Break Filler

V2083

Color	Length	PN
Black	150" (3810)	15901299



UNC Set Screw

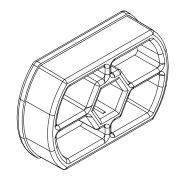
5/16" x 18 x .75

Color	PN
Stainless Steel	02100331



Performance Sill Spacer

PN	
11255021	



Items included with Stacked Panels

Primary*	Secondary**
Panel Sweep	Panel Sweep
Interlock	2 Interlocks
Weather Strip	Weather Strip
Rout for exterior finger pull – (only if	Rout for panel bumpers
original had flush handle)	2 Stile edge covers
Stile edge cover	Interior flush handle rout
Handle rout prep (flush or keyed)	
Stationary	Bi-Parting
Panel Sweep	Panel Sweep
Interlock	Interlock
Weather Strip	Weather Strip
Stile edge cover	Stile edge cover
Shoot bolts with stationary brackets	Interior flush handle rout
	Exterior finger pull rout

^{*} If an operating panel is interlocking to a stationary panel, the panel will need to be prepped with bumpers for the stationary jamb.

Weather strip is determined by the color of the sill (black weather strip = bronze anodized sill, gray weather strip = mill anodized sill). Panel sweep color is determined by the color of the sill – same as above.

Interlocks and Panel Edge Covers are wood wrapped and will match wood species.

Interior Finger Pulls, Exterior Finger Pulls, Flush Mount Levers and Keyed Handle Sets available in Bronze

PVD, Satin Nickel PVD, and Brass PVD.

Operating hardware is available Bronze or Gray – determined by color of sill.

Information required to order Replacement Panels

NOTE: Specify sill type, flush/recessed or performance sill on all orders for replacement panels. Specify interior sticking profile (Ogee or Square).

Primary Panel Options

- 1. Panel with operating hardware (color) and flush handle installed (color).
- 2. Panel with operating hardware (color) and keyed fixed handle set (color).
- 3. Interior finger pull rout.
- 4. If panel interlocks with stationary panel, prep with bumpers.

Secondary Panel Options

- 5. Panel with operating hardware and flush handle installed (color).
- 6. If panel interlocks with stationary panel, prep with bumpers.

Bi-Parting Inactive Panel Options

- 7. Panel with operating hardware (no color needed) and flush handle (color needed).
- 8. With edge pull installed (only available in Satin Chrome).
- 9. Interior finger pull rout.
- 10. Inactive locking base w/astragal. (Will need to order locking bolt jig).
- 11. Locking bolt jig (keyed fixed handle part #02102388 or flush handle part #02102387).
- 12. If panel interlocks with stationary panel, prep with bumpers.

^{**} If a secondary panel interlocks with the primary panel, specify the type of handle used on the primary panel (flush or keyed exterior). This will determine where the panel bumper prep will be located.

Items included with Stacked Panels

Primary	PX-XP Primary
Panel Sweep Interlock Weather Strip Rout for exterior finger pull (only if original had flush handle) Stile edge cover Handle rout prep (flush or keyed)	Panel Sweep Pocket Panel Interlock Backer Interlock Weather Strip Rout for exterior finger pull (only if original had flush handle) Handle rout prep (flush or keyed)
Secondary**	Pocket**
Panel Sweep 2 Interlocks Weather Strip Rout for panel bumpers 2 Stile edge covers Interior flush handle rout	Panel Sweep Pocket Panel Interlock Backer 2 – Interlocks Weather Strip Rout for panel bumpers Stile edge cover Interior flush handle rout
Bi-Parting	PX-XP Inactive
Panel Sweep Interlock Weather Strip Stile edge cover Interior flush handle rout Exterior finger pull rout	Panel Sweep Pocket Panel Interlock Backer Interlock Weather Strip Exterior finger pull rout Interior flush handle rout

^{**} If a secondary panel interlocks with the primary panel, specify the type of handle used on the primary panel (flush or keyed exterior). This will determine where the panel bumper prep will be located.

Weather strip is determined by the color of the sill (black weather strip = bronze anodized sill, gray weather strip = mill anodized sill).

Panel sweep color is determined by the color of the sill - same as above.

Interlocks and Panel Edge Covers are wood wrapped and will match wood species.

Interior Finger Pulls, Exterior Finger Pulls, Flush Mount Levers and Keyed Handle Sets available in Bronze PVD, Satin Nickel PVD, and Brass PVD.

Operating hardware is available Bronze or Gray - determined by color of sill.

Information required to order Replacement Panels

NOTE: Specify sill type, flush/recessed or performance sill on all orders for replacement panels. Specify interior sticking profile (Ogee or Square).

Primary Panel Options

- 1. Panel with operating hardware (color) and flush handle installed (color).
- 2. Panel with operating hardware (color) and keyed fixed handle set (color).
- 3. Interior finger pull rout.

PX-XP Primary Panel Options

- 1. Panel with operating hardware (color) and flush handle installed (color).
- 2. Panel with operating hardware (color) and keyed handle set (color).
- 3. Interior finger pull rout.

Secondary Panel Options

1. Panel with operating hardware and flush handle installed (color).

Pocket Panel Options

1. Panel with operating hardware (color) and flush handle installed (color).

Bi-Parting Inactive Panel Options

- 1. Panel with operating hardware (no color needed) and flush handle (color needed).
- 2. With edge pull installed (only available in Satin Chrome).
- 3. Interior finger pull rout.
- 4. Inactive locking base w/astragal. (Will need to order locking bolt jig).
- 5. Locking bolt jig (keyed fixed handle part #02102388 or flush handle part #02102387).

PX-XP Inactive Panel Options

- 1. Panel with operating hardware and flush handle installed (color).
- 2. With edge pull installed (only available in Satin Chrome).
- 3. Interior finger pull rout.
- 4. Inactive locking base w/astragal. (Will need locking bolt jig).
- 5. Locking bolt jig (keyed fixed handle part #02102388 or flush handle part #02102387).